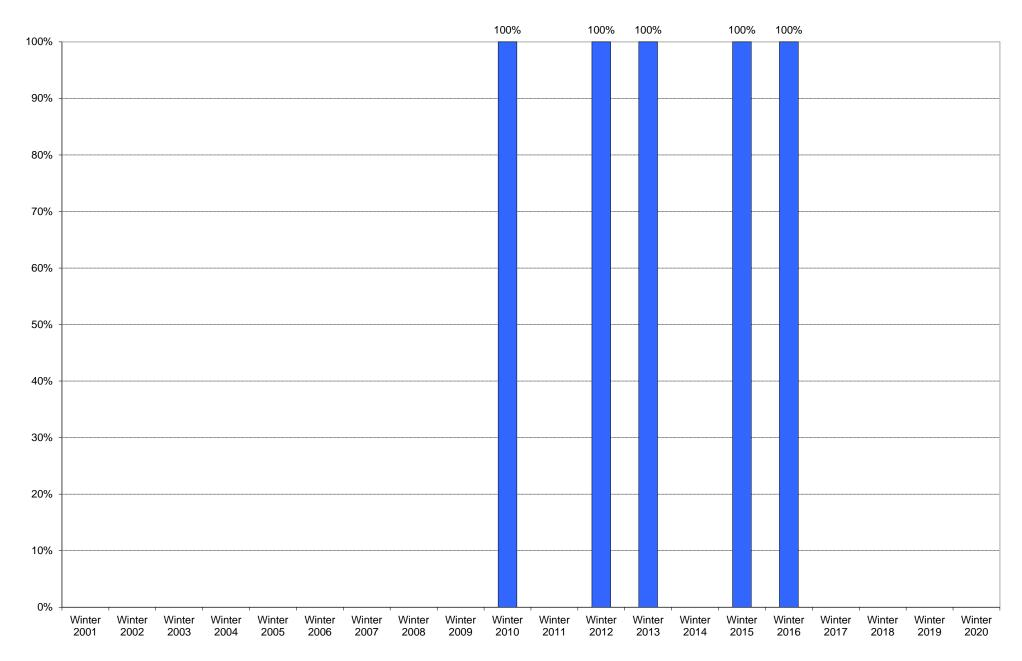
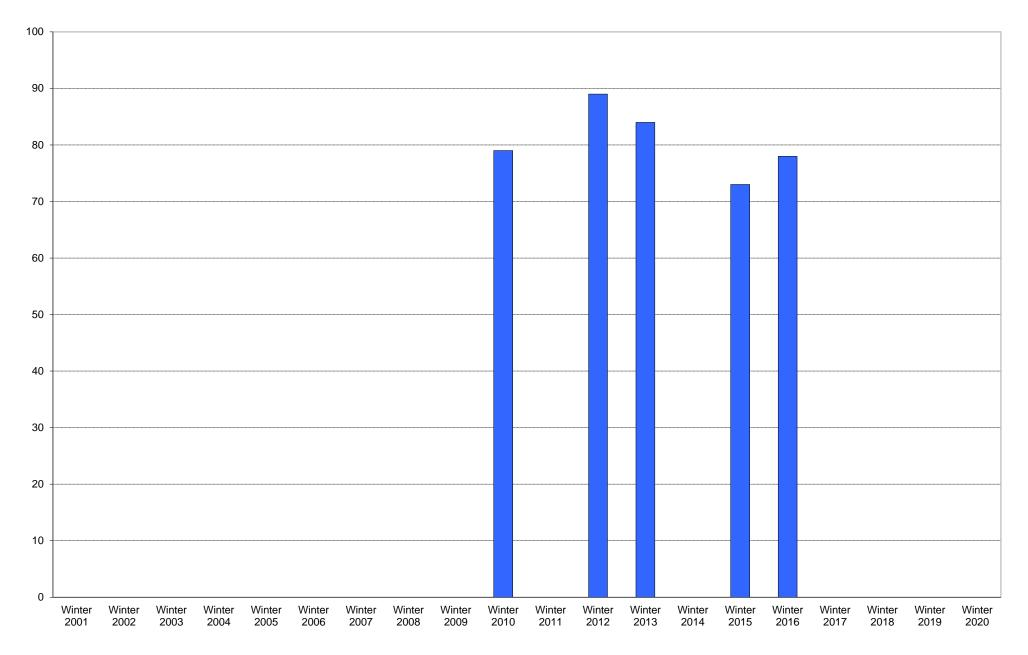
# University of California, San Diego Survey of Pedestrian and Vehicular Traffic Bus Commuters Departing on Typical Weekday North Side of Medical Center Drive at Campus Point Drive: Route 201: Percentage of Total Bus Commuters



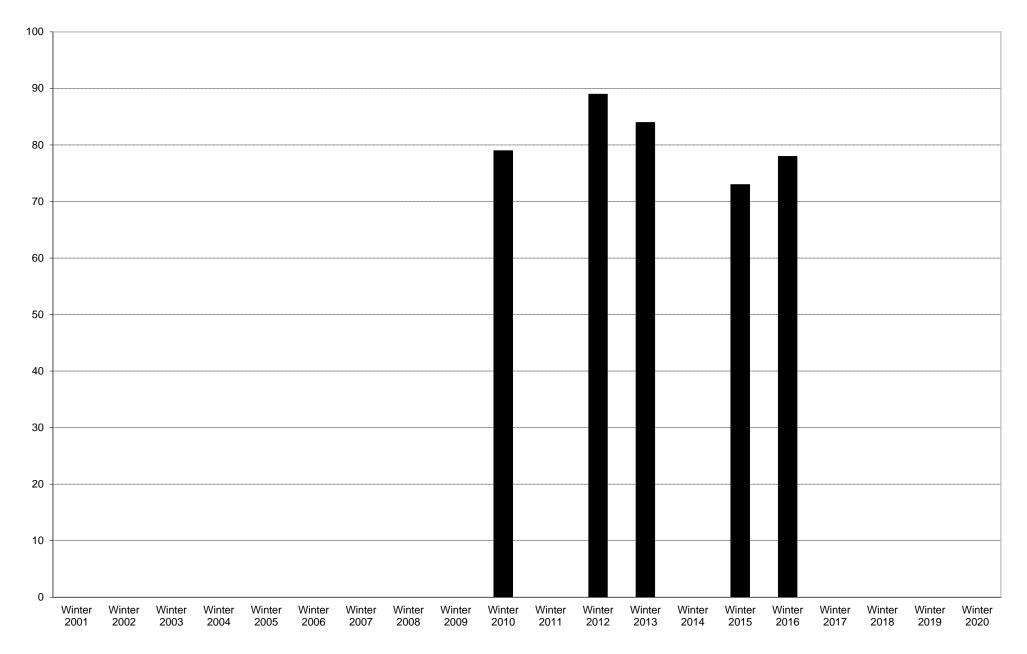
# University of California, San Diego Survey of Pedestrian and Vehicular Traffic Bus Commuters Departing on Typical Weekday North Side of Medical Center Drive at Campus Point Drive: Route 201: Volumes



# University of California, San Diego Survey of Pedestrian and Vehicular Traffic Bus Commuters Departing on Typical Weekday North Side of Medical Center Drive at Campus Point Drive: Route 201

	6am to	7am to	8am to	9am to	10am to	11am to	12pm to	1pm to	2pm to	3pm to	4pm to	5pm to	6pm to	7pm to	8pm to	9pm to	Total	Percentage of
	7am	8am	9am	10am			1pm	2pm	3pm	4pm	5pm	6pm	7pm	8pm	9pm	10pm		Total Bus
	7 4111	oam	Jam	roam	Train	12pm	ipin	zpin	opin	трш	opin	opin	7 pm	opin	opin	ropin		Commuters
Winter 2001																		
Winter 2002																		
Winter 2003																		
Winter 2004																		
Winter 2005																		
Winter 2006																		
Winter 2007																		
Winter 2008																		
Winter 2009																		
Winter 2010	0	1	4	9	3	5	4	4	7	7	12	13	7	0	3	0	79	100%
Winter 2011																		
Winter 2012	0	1	2	5	6	9	5	3	8	10	15	12	5	5	3	0	89	100%
Winter 2013	0	2	3	8	6	5	4	7	8	10	15	11	3	2	0	0	84	100%
Winter 2014																		
Winter 2015	0	0	3	10	9	4	6	3	4	11	8	10	1	3	1	0	73	100%
Winter 2016	1	1	3	4	7	6	1	14	5	7	8	6	6	6	2	1	78	100%
Winter 2017																		
Winter 2018																		
Winter 2019																		
Winter 2020																		

# University of California, San Diego Survey of Pedestrian and Vehicular Traffic Bus Commuters Departing on Typical Weekday North Side of Medical Center Drive at Campus Point Drive: Total Bus Commuters: Volumes



# University of California, San Diego Survey of Pedestrian and Vehicular Traffic Bus Commuters Departing on Typical Weekday North Side of Medical Center Drive at Campus Point Drive: Total Bus Commuters

	6am	7am	8am	9am	10am		12pm	1pm	2pm	3pm	4pm	5pm	6pm	7pm	8pm	9pm	Total
	to	to	to	to	to	to	to	to	to	to	to	to	to	to	to	to	
	7am	8am	9am	10am	11am	12pm	1pm	2pm	3pm	4pm	5pm	6pm	7pm	8pm	9pm	10pm	
Winter 2001																	
Winter 2002																	
Winter 2003																	
Winter 2004																	
Winter 2005																	
Winter 2006																	
Winter 2007																	
Winter 2008																	
Winter 2009																	
Winter 2010	0	1	4	9	3	5	4	4	7	7	12	13	7	0	3	0	79
Winter 2011																	
Winter 2012	0	1	2	5	6	9	5	3	8	10	15	12	5	5	3	0	89
Winter 2013	0	2	3	8	6	5	4	7	8	10	15	11	3	2	0	0	84
Winter 2014																	
Winter 2015	0	0	3	10	9	4	6	3	4	11	8	10	1	3	1	0	73
Winter 2016	1	1	3	4	7	6	1	14	5	7	8	6	6	6	2	1	78
Winter 2017																	
Winter 2018																	
Winter 2019																	
Winter 2020																	