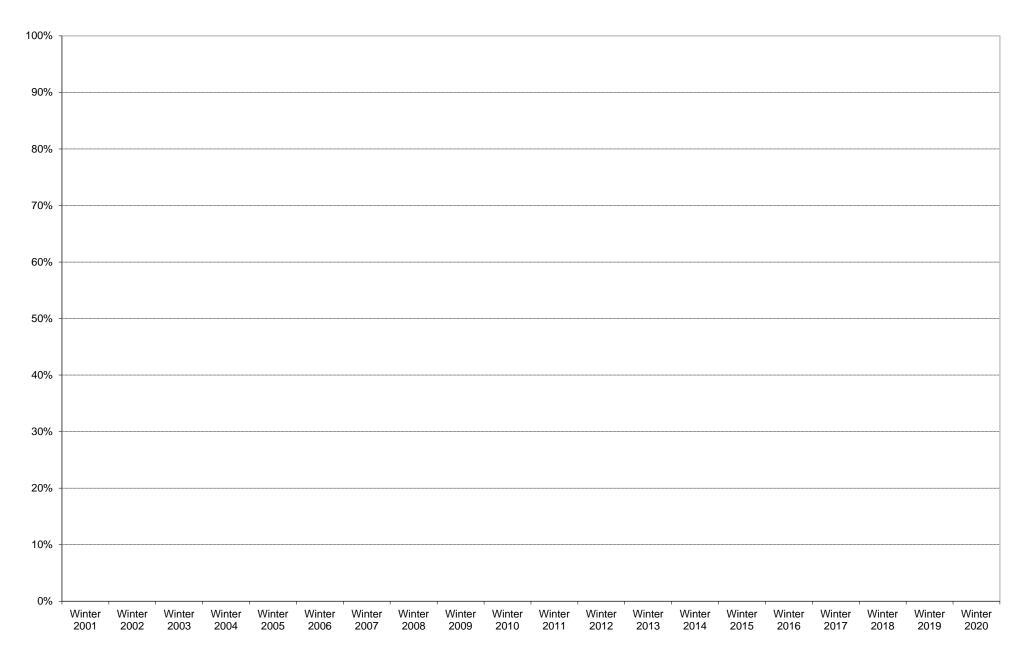


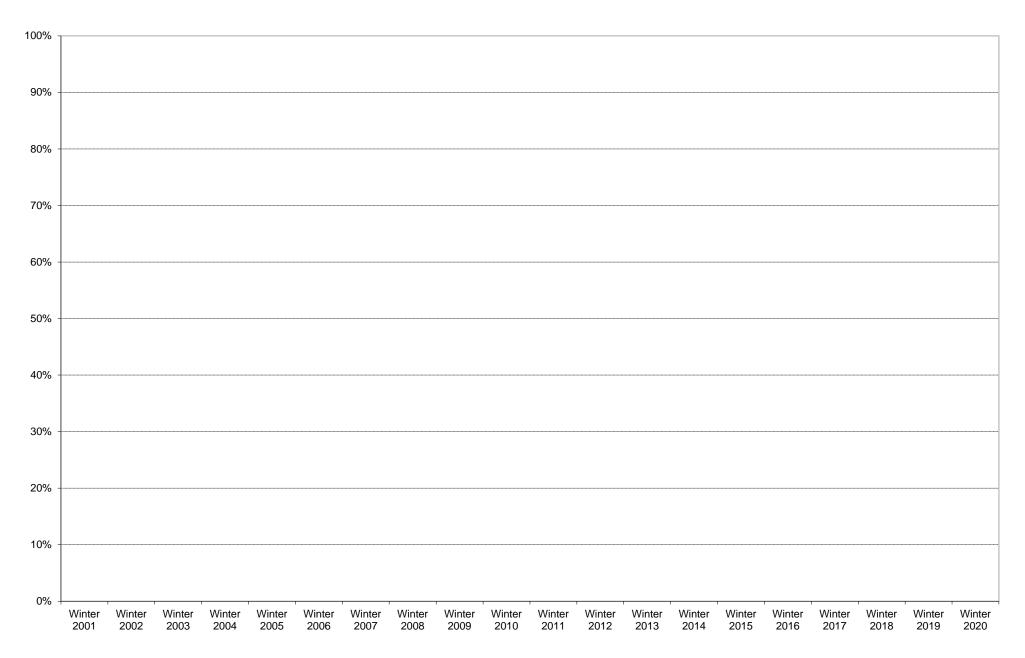
1 -																				
0																				
0 -	Winter 2001	Winter 2002	Winter 2003	Winter 2004	Winter 2005	Winter 2006	Winter 2007	Winter 2008	Winter 2009	Winter 2010	Winter 2011	Winter 2012	Winter 2013	Winter 2014	Winter 2015	Winter 2016	Winter 2017	Winter 2018	Winter 2019	Winter 2020

	6am to 7am	7am to 8am	8am to 9am	9am to 10am	to	11am to 12pm	12pm to 1pm	1pm to 2pm	2pm to 3pm	3pm to 4pm	4pm to 5pm	5pm to 6pm	6pm to 7pm	7pm to 8pm	8pm to 9pm	9pm to 10pm	Total	Percentage of Total Bus Commuters
Winter 2001																		ooninaters
Winter 2002																		
Winter 2003																		
Winter 2004																		
Winter 2005																		
Winter 2006	0	0	0	0	0	0	0	0	0	0	0	0	0	0	0	0	0	
Winter 2007																		
Winter 2008																		
Winter 2009																		
Winter 2010																		
Winter 2011																		
Winter 2012																		
Winter 2013																		
Winter 2014																		
Winter 2015																		
Winter 2016																		
Winter 2017																		
Winter 2018																		
Winter 2019																		
Winter 2020																		




1 -																				
0																				
0 -	Winter 2001	Winter 2002	Winter 2003	Winter 2004	Winter 2005	Winter 2006	Winter 2007	Winter 2008	Winter 2009	Winter 2010	Winter 2011	Winter 2012	Winter 2013	Winter 2014	Winter 2015	Winter 2016	Winter 2017	Winter 2018	Winter 2019	Winter 2020

	6am	7am to	8am to	9am to	10am to	11am to	12pm to	1pm to	2pm to	3pm to	4pm to	5pm to	6pm to	7pm to	8pm to	9pm to	Total	Percentage of
	to 7am	8am	9am		11am		1pm	2pm	3pm	4pm	5pm	6pm	7pm	8pm	9pm	10pm		Total Bus
	7 am	Jam	Jam	Tuan	Train	12pm	ipin	zpin	opin	чрш	Spin	opin	7 pm	opin	Jpin	ropin		Commuters
Winter 2001	0	0	0	0	0	0	0	0	0	0	0	0	0	0	0	0	0	
Winter 2002	0	0	0	0	0	0	0	0	0	0	0	0	0	0	0	0	0	
Winter 2003	0	0	0	0	0	0	0	0	0	0	0	0	0	0	0	0	0	
Winter 2004	0	0	0	0	0	0	0	0	0	0	0	0	0	0	0	0	0	
Winter 2005	0	0	0	0	0	0	0	0	0	0	0	0	0	0	0	0	0	
Winter 2006																		
Winter 2007																		
Winter 2008																		
Winter 2009																		
Winter 2010																		
Winter 2011																		
Winter 2012																		
Winter 2013																		
Winter 2014																		
Winter 2015																		
Winter 2016																		
Winter 2017																		
Winter 2018																		
Winter 2019																		
Winter 2020																		



1 -																				
0																				
0 -	Winter 2001	Winter 2002	Winter 2003	Winter 2004	Winter 2005	Winter 2006	Winter 2007	Winter 2008	Winter 2009	Winter 2010	Winter 2011	Winter 2012	Winter 2013	Winter 2014	Winter 2015	Winter 2016	Winter 2017	Winter 2018	Winter 2019	Winter 2020

	6am to	7am to	8am to	9am to	10am to	11am to	12pm to	1pm to	2pm to	3pm to	4pm to	5pm to	6pm to	7pm to	8pm to	9pm to	Total	Percentage of
	7am	8am	9am			12pm	1pm	2pm	3pm	4pm	5pm	6pm	7pm	8pm	9pm	10pm		Total Bus
	. a.i.i	oum	oum	louin	u.i.i	. _ p		-p	opin		opin	opin		opin	opin	. opin		Commuters
Winter 2001																		
Winter 2002																		
Winter 2003																		
Winter 2004																		
Winter 2005																		
Winter 2006																		
Winter 2007	0	0	0	0	0	0	0	0	0	0	0	0	0	0	0	0	0	
Winter 2008																		
Winter 2009																		
Winter 2010																		
Winter 2011																		
Winter 2012																		
Winter 2013																		
Winter 2014																		
Winter 2015																		
Winter 2016																		
Winter 2017																		
Winter 2018																		
Winter 2019																		
Winter 2020																		



1 -																				
0																				
0 -	Winter 2001	Winter 2002	Winter 2003	Winter 2004	Winter 2005	Winter 2006	Winter 2007	Winter 2008	Winter 2009	Winter 2010	Winter 2011	Winter 2012	Winter 2013	Winter 2014	Winter 2015	Winter 2016	Winter 2017	Winter 2018	Winter 2019	Winter 2020

	6am	7am	8am	9am	10am		-	1pm	2pm	3pm	4pm	5pm	6pm	7pm	8pm	9pm	Total	Percentage
	to	to	to	to	to	to	to	to	to	to	to	to	to	to	to	to		of Tatal Daa
	7am	8am	9am	Tuam	Tam	12pm	1pm	2pm	3pm	4pm	5pm	6pm	7pm	8pm	9pm	10pm		Total Bus Commuters
Winter 2001																		Commuters
Winter 2002																		
Winter 2003																		
Winter 2004																		
Winter 2005																		
Winter 2006																		
Winter 2007																		
Winter 2008	0	0	0	0	0	0	0	0	0	0	0	0	0	0	0	0	0	
Winter 2009	0	0	0	0	0	0	0	0	0	0	0	0	0	0	0	0	0	
Winter 2010																		
Winter 2011																		
Winter 2012																		
Winter 2013																		
Winter 2014																		
Winter 2015																		
Winter 2016																		
Winter 2017																		
Winter 2018																		
Winter 2019																		
Winter 2020																		

1 -																				
0 -	Winter 2001	Winter 2002	Winter 2003	Winter 2004	Winter 2005	Winter 2006	Winter 2007	Winter 2008	Winter 2009	Winter 2010	Winter 2011	Winter 2012	Winter 2013	Winter 2014	Winter 2015	Winter 2016	Winter 2017	Winter 2018	Winter 2019	Winter 2020

	6am	7am	8am	9am	10am	11am	12pm	1pm	2pm	3pm	4pm	5pm	6pm	7pm	8pm	9pm	Total
	to	to	to	to	to	to	to	to	to	to	to	to	to	to	to	to	
	7am	8am	9am	10am	11am	12pm	1pm	2pm	3pm	4pm	5pm	6pm	7pm	8pm	9pm	10pm	
Winter 2001	0	0	0	0	0	0	0	0	0	0	0	0	0	0	0	0	0
Winter 2002	0	0	0	0	0	0	0	0	0	0	0	0	0	0	0	0	0
Winter 2003	0	0	0	0	0	0	0	0	0	0	0	0	0	0	0	0	0
Winter 2004	0	0	0	0	0	0	0	0	0	0	0	0	0	0	0	0	0
Winter 2005	0	0	0	0	0	0	0	0	0	0	0	0	0	0	0	0	0
Winter 2006	0	0	0	0	0	0	0	0	0	0	0	0	0	0	0	0	0
Winter 2007	0	0	0	0	0	0	0	0	0	0	0	0	0	0	0	0	0
Winter 2008	0	0	0	0	0	0	0	0	0	0	0	0	0	0	0	0	0
Winter 2009	0	0	0	0	0	0	0	0	0	0	0	0	0	0	0	0	0
Winter 2010																	
Winter 2011																	
Winter 2012																	
Winter 2013																	
Winter 2014																	
Winter 2015																	
Winter 2016																	
Winter 2017																	
Winter 2018																	
Winter 2019																	
Winter 2020																	