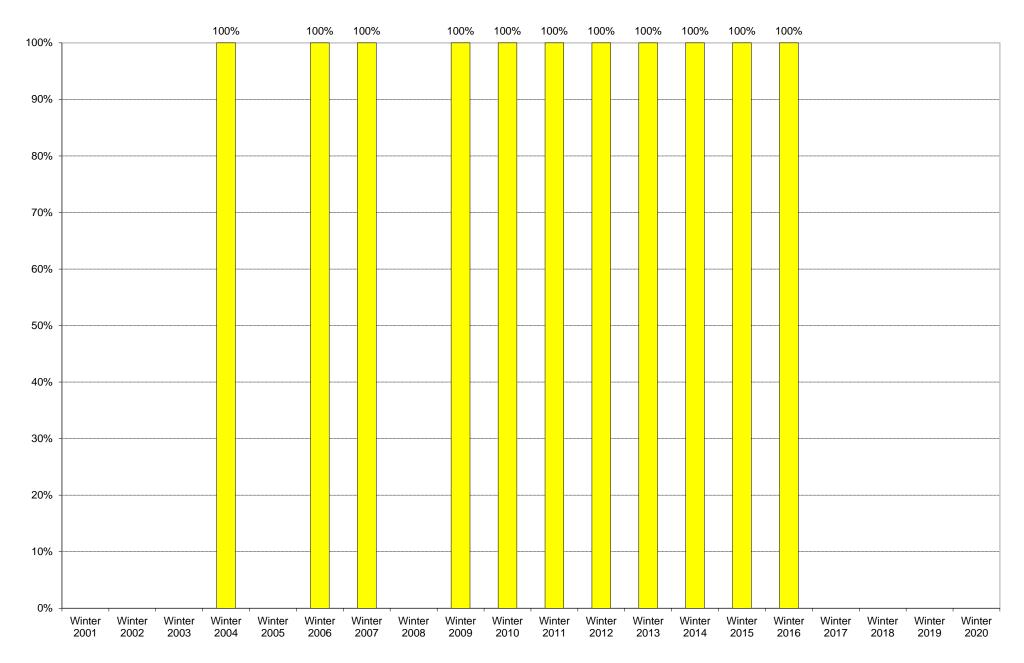
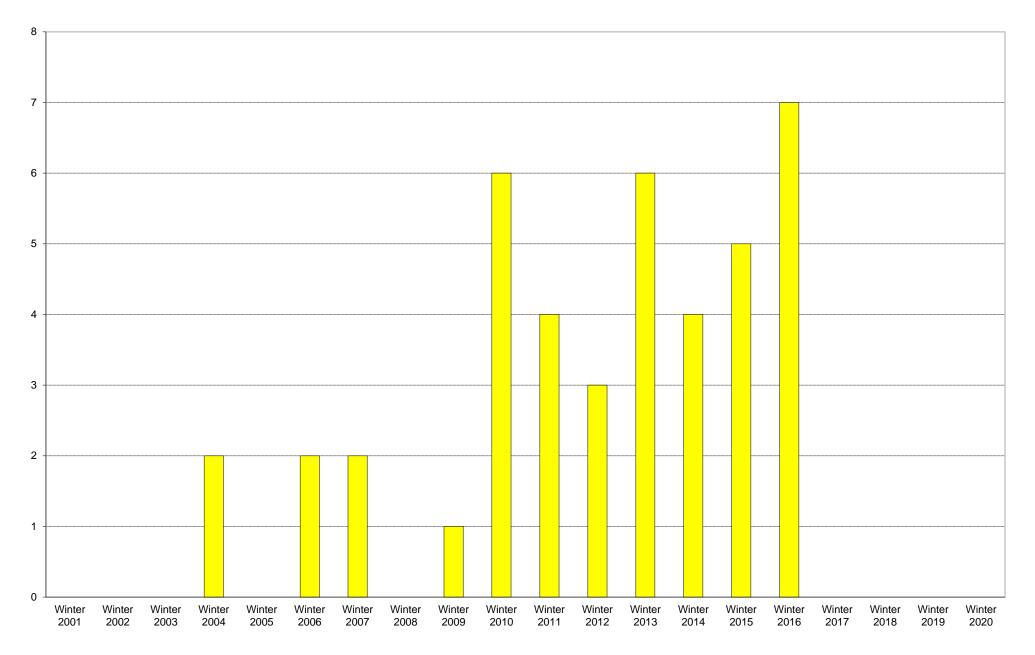
University of California, San Diego Survey of Pedestrian and Vehicular Traffic Bus Commuters Departing on Typical Weekday East Side of North Torrey Pines Road at North Point Drive: Route 101: Percentage of Total Bus Commuters



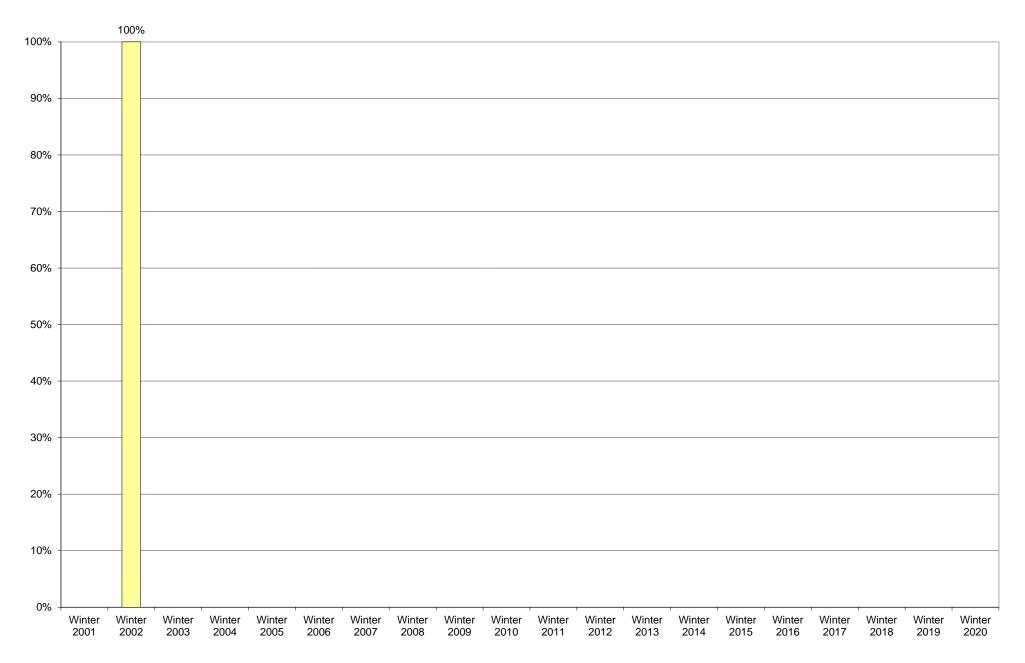
University of California, San Diego Survey of Pedestrian and Vehicular Traffic Bus Commuters Departing on Typical Weekday East Side of North Torrey Pines Road at North Point Drive: Route 101: Volumes



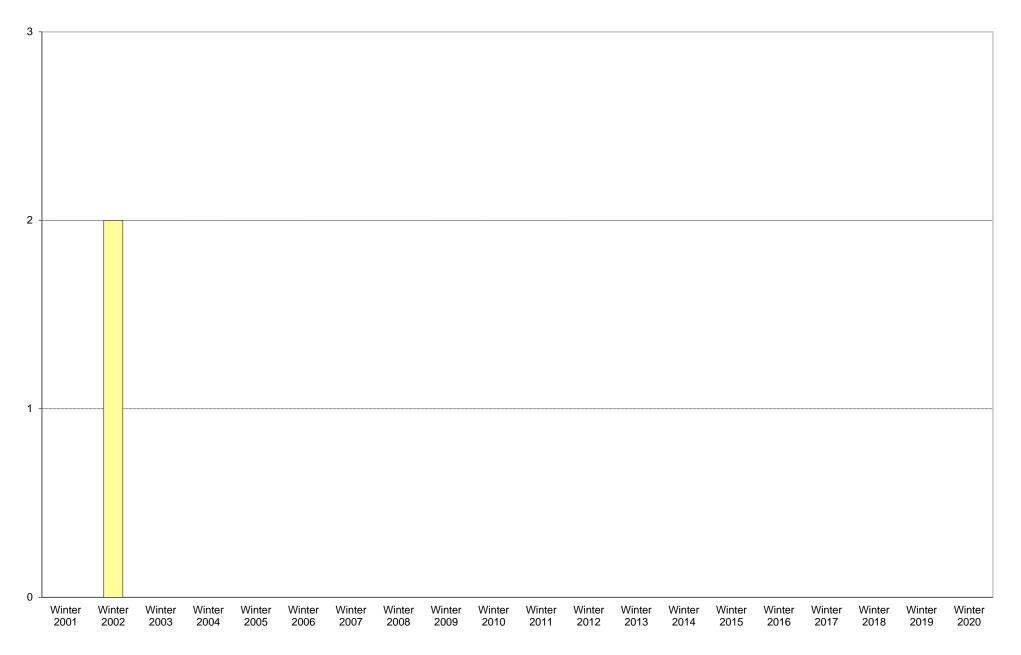
University of California, San Diego Survey of Pedestrian and Vehicular Traffic Bus Commuters Departing on Typical Weekday East Side of North Torrey Pines Road at North Point Drive: Route 101

	6am	7am	8am	9am	10am	11am	12pm	1pm	2pm	3pm	4pm	5pm	6pm	7pm	8pm	9pm	Total	Percentage
	to 7am	to 8am	to 9am	to 10am	to 11 am	to 12nm	to 1nm	to 2nm	to 2nm	to 4nm	to Enm	to 6nm	to Znm	to Snm	to 0nm	to 10nm		of Total Bus
	ram	oam	Jain	IValli	11am	12pm	1pm	2pm	3pm	4pm	5pm	6pm	7pm	8pm	9pm	10pm		Commuters
Winter 2001																		Commutero
Winter 2002																		
Winter 2003	0	0	0	0	0	0	0	0	0	0	0	0	0	0	0	0	0	
Winter 2004	0	0	0	0	0	0	0	0	1	0	0	0	1	0	0	0	2	100%
Winter 2005	0	0	0	0	0	0	0	0	0	0	0	0	0	0	0	0	0	
Winter 2006	0	0	0	0	0	0	0	0	0	0	0	2	0	0	0	0	2	100%
Winter 2007	0	0	0	0	0	0	0	0	0	0	0	1	0	0	1	0	2	100%
Winter 2008	0	0	0	0	0	0	0	0	0	0	0	0	0	0	0	0	0	
Winter 2009	0	0	0	0	0	0	0	0	0	0	1	0	0	0	0	0	1	100%
Winter 2010	0	0	0	0	0	0	0	0	0	2	3	1	0	0	0	0	6	100%
Winter 2011	0	0	0	0	0	0	0	0	0	1	1	1	1	0	0	0	4	100%
Winter 2012	0	0	0	0	0	0	0	0	2	0	1	0	0	0	0	0	3	100%
Winter 2013	0	0	0	0	0	0	1	1	1	2	0	1	0	0	0	0	6	100%
Winter 2014	0	0	1	0	0	0	0	0	0	2	0	1	0	0	0	0	4	100%
Winter 2015	0	1	0	1	0	0	0	0	1	1	0	0	1	0	0	0	5	100%
Winter 2016	0	0	1	1	0	0	0	1	0	0	1	0	2	1	0	0	7	100%
Winter 2017																		
Winter 2018																		
Winter 2019																		
Winter 2020																		

University of California, San Diego Survey of Pedestrian and Vehicular Traffic Bus Commuters Departing on Typical Weekday East Side of North Torrey Pines Road at North Point Drive: Route 301: Percentage of Total Bus Commuters



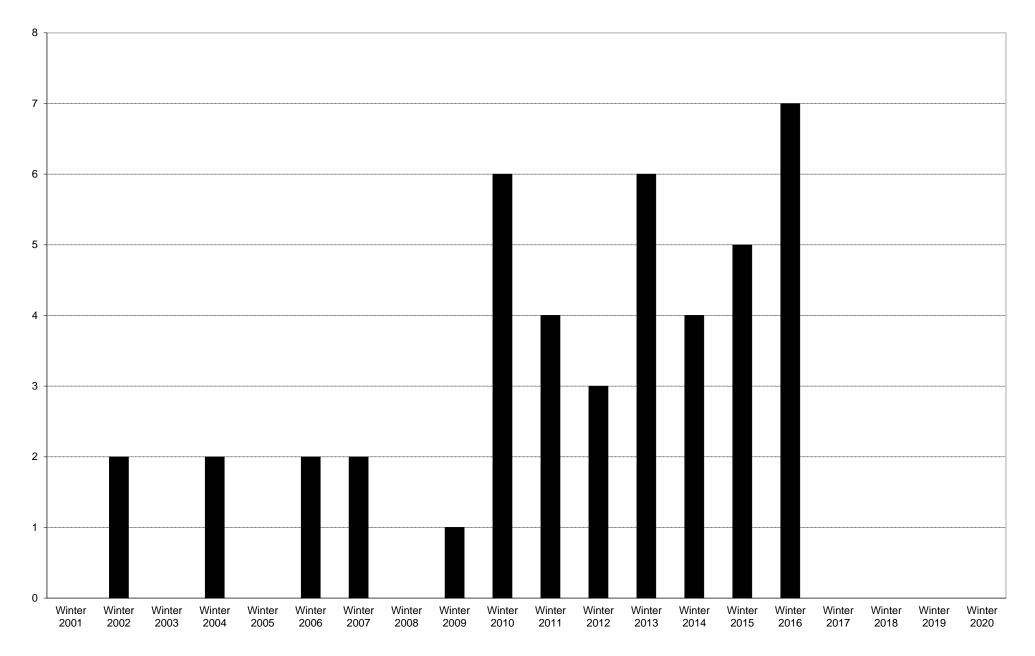
University of California, San Diego Survey of Pedestrian and Vehicular Traffic Bus Commuters Departing on Typical Weekday East Side of North Torrey Pines Road at North Point Drive: Route 301: Volumes



University of California, San Diego Survey of Pedestrian and Vehicular Traffic Bus Commuters Departing on Typical Weekday East Side of North Torrey Pines Road at North Point Drive: Route 301

	6am to 7am	7am to 8am	8am to 9am	9am to 10am	10am to 11am	11am to 12pm	to	1pm to 2pm	2pm to 3pm	3pm to 4pm	4pm to 5pm	5pm to 6pm	6pm to 7pm	7pm to 8pm	8pm to 9pm	9pm to 10pm	Total	Percentage of Total Bus
																		Commuters
Winter 2001	0	0	0	0	0	0	0	0	0	0	0	0	0	0	0	0	0	
Winter 2002	0	0	0	0	0	1	0	0	0	1	0	0	0	0	0	0	2	100%
Winter 2003																		
Winter 2004																		
Winter 2005																		
Winter 2006																		
Winter 2007																		
Winter 2008																		
Winter 2009																		
Winter 2010																		
Winter 2011																		
Winter 2012																		
Winter 2013																		
Winter 2014																		
Winter 2015																		
Winter 2016																		
Winter 2017																		
Winter 2018																		
Winter 2019																		
Winter 2020																		

University of California, San Diego Survey of Pedestrian and Vehicular Traffic Bus Commuters Departing on Typical Weekday East Side of North Torrey Pines Road at North Point Drive: Total Bus Commuters: Volumes



■ Total Bus Commuters Departing

University of California, San Diego Survey of Pedestrian and Vehicular Traffic Bus Commuters Departing on Typical Weekday East Side of North Torrey Pines Road at North Point Drive: Total Bus Commuters

	6am	7am	8am	9am	10am	11am	12pm	1pm	2pm	3pm	4pm	5pm	6pm	7pm	8pm	9pm	Total
	to	to	to	to	to	to	to	to	to	to	to	to	to	to	to	to	
	7am	8am	9am	10am	11am	12pm	1pm	2pm	3pm	4pm	5pm	6pm	7pm	8pm	9pm	10pm	
Winter 2001	0	0	0	0	0	0	0	0	0	0	0	0	0	0	0	0	0
Winter 2002	0	0	0	0	0	1	0	0	0	1	0	0	0	0	0	0	2
Winter 2003	0	0	0	0	0	0	0	0	0	0	0	0	0	0	0	0	0
Winter 2004	0	0	0	0	0	0	0	0	1	0	0	0	1	0	0	0	2
Winter 2005	0	0	0	0	0	0	0	0	0	0	0	0	0	0	0	0	0
Winter 2006	0	0	0	0	0	0	0	0	0	0	0	2	0	0	0	0	2
Winter 2007	0	0	0	0	0	0	0	0	0	0	0	1	0	0	1	0	2
Winter 2008	0	0	0	0	0	0	0	0	0	0	0	0	0	0	0	0	0
Winter 2009	0	0	0	0	0	0	0	0	0	0	1	0	0	0	0	0	1
Winter 2010	0	0	0	0	0	0	0	0	0	2	3	1	0	0	0	0	6
Winter 2011	0	0	0	0	0	0	0	0	0	1	1	1	1	0	0	0	4
Winter 2012	0	0	0	0	0	0	0	0	2	0	1	0	0	0	0	0	3
Winter 2013	0	0	0	0	0	0	1	1	1	2	0	1	0	0	0	0	6
Winter 2014	0	0	1	0	0	0	0	0	0	2	0	1	0	0	0	0	4
Winter 2015	0	1	0	1	0	0	0	0	1	1	0	0	1	0	0	0	5
Winter 2016	0	0	1	1	0	0	0	1	0	0	1	0	2	1	0	0	7
Winter 2017																	
Winter 2018																	
Winter 2019																	
Winter 2020																	