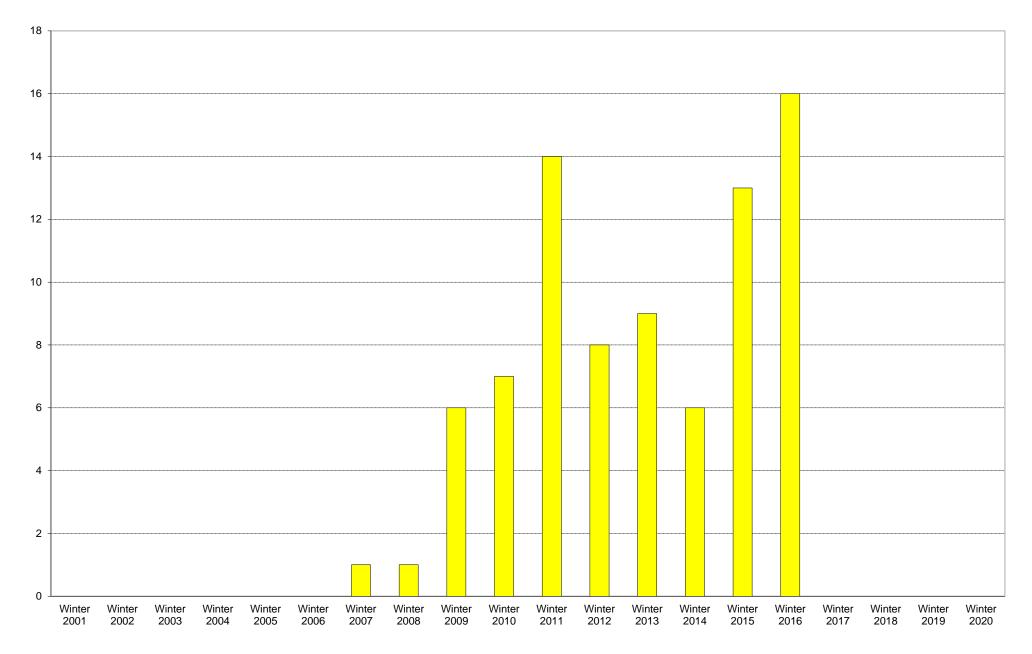
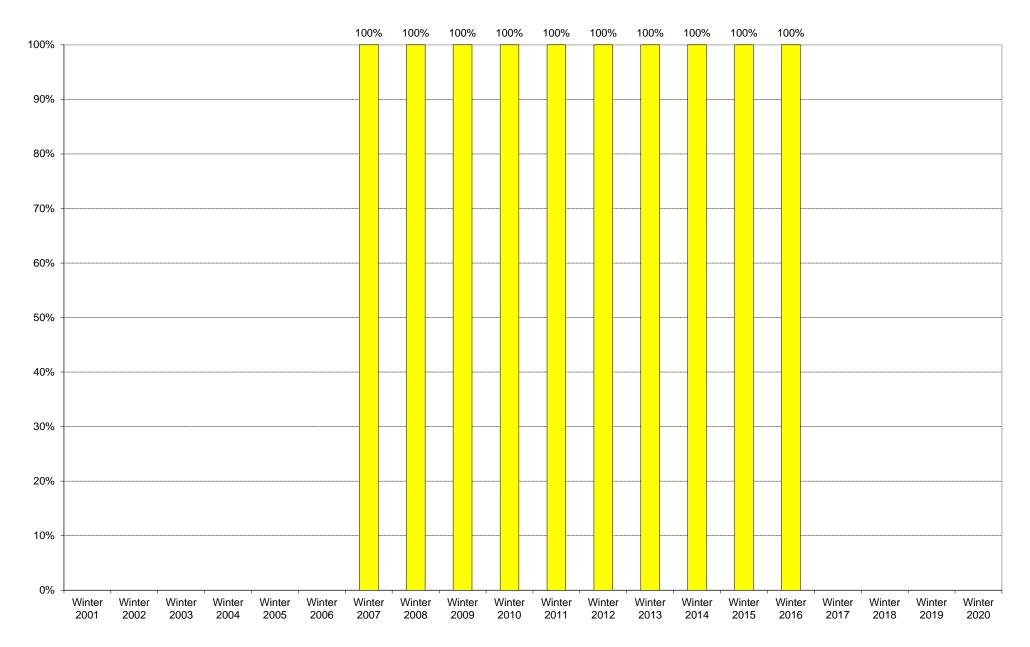
University of California, San Diego Survey of Pedestrian and Vehicular Traffic Bus Commuters Departing on Typical Weekday West Side of North Torrey Pines Road at Torrey Pines Scenic Drive: Route 101: Volumes



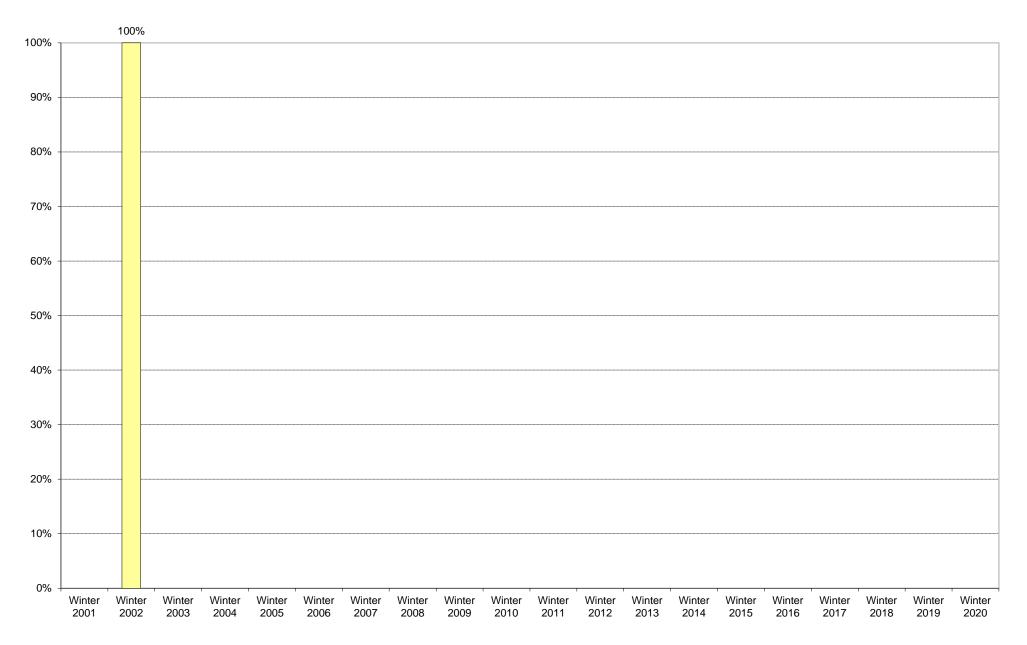
University of California, San Diego Survey of Pedestrian and Vehicular Traffic Bus Commuters Departing on Typical Weekday West Side of North Torrey Pines Road at Torrey Pines Scenic Drive: Route 101: Percentage of Total Bus Commuters

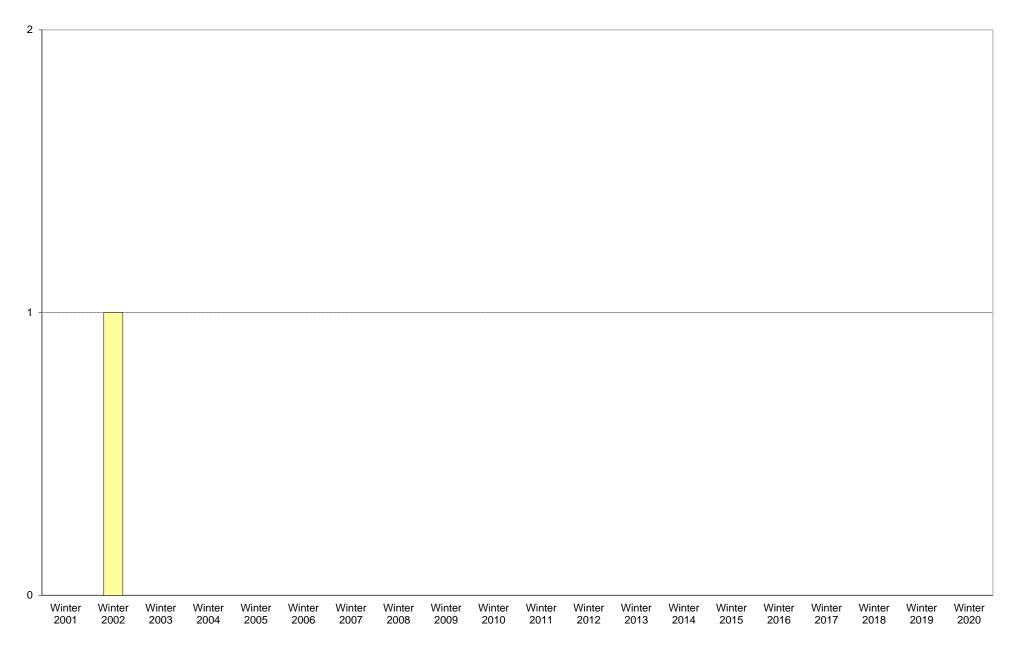


University of California, San Diego Survey of Pedestrian and Vehicular Traffic Bus Commuters Departing on Typical Weekday West Side of North Torrey Pines Road at Torrey Pines Scenic Drive: Route 101

	6am	7am	8am	9am	10am	11am	12pm	1pm	2pm	3pm	4pm	5pm	6pm	7pm	8pm	9pm	Total	Percentage
	to Zom	to	to	to	to	to 12mm	to 1mm	to 2mm	to 2mm	to	to Emm	to	to Zmm	to Som	to	to 10mm		of Total Bus
	7am	8am	9am	10am	11am	12pm	1pm	2pm	3pm	4pm	5pm	6pm	7pm	8pm	9pm	10pm		Total Bus Commuters
Winter 2001																		ooniniaters
Winter 2002																		
Winter 2003	0	0	0	0	0	0	0	0	0	0	0	0	0	0	0	0	0	
Winter 2004	0	0	0	0	0	0	0	0	0	0	0	0	0	0	0	0	0	
Winter 2005	0	0	0	0	0	0	0	0	0	0	0	0	0	0	0	0	0	
Winter 2006	0	0	0	0	0	0	0	0	0	0	0	0	0	0	0	0	0	
Winter 2007	0	0	0	0	0	0	0	0	0	0	0	1	0	0	0	0	1	100%
Winter 2008	0	0	0	0	0	0	0	0	0	0	0	1	0	0	0	0	1	100%
Winter 2009	0	0	0	0	0	0	0	0	1	0	0	4	1	0	0	0	6	100%
Winter 2010	0	0	0	0	0	1	0	3	0	0	1	2	0	0	0	0	7	100%
Winter 2011	0	0	0	2	0	0	0	2	0	5	1	2	2	0	0	0	14	100%
Winter 2012	0	1	0	0	0	1	0	0	0	0	2	3	1	0	0	0	8	100%
Winter 2013	0	0	0	0	0	0	0	0	0	2	0	5	2	0	0	0	9	100%
Winter 2014	0	0	2	0	0	2	0	0	0	0	0	2	0	0	0	0	6	100%
Winter 2015	0	0	0	2	0	0	1	1	1	0	3	3	1	0	0	1	13	100%
Winter 2016	0	1	0	1	0	1	1	0	6	1	1	1	2	1	0	0	16	100%
Winter 2017																		
Winter 2018																		
Winter 2019																		
Winter 2020																		

University of California, San Diego Survey of Pedestrian and Vehicular Traffic Bus Commuters Departing on Typical Weekday West Side of North Torrey Pines Road at Torrey Pines Scenic Drive: Route 301: Percentage of Total Bus Commuters

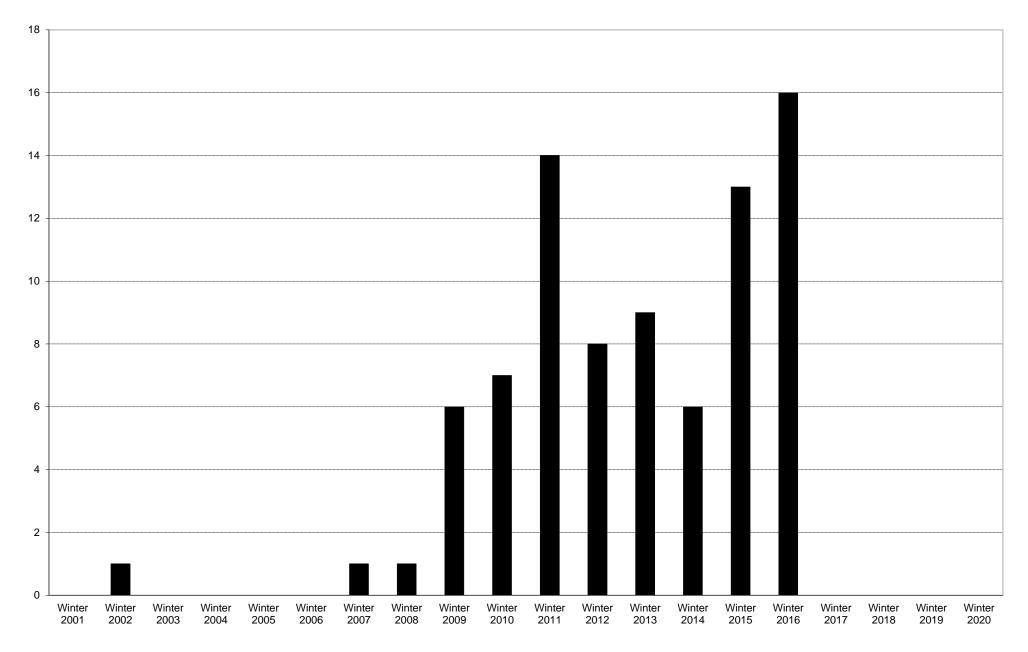




University of California, San Diego Survey of Pedestrian and Vehicular Traffic Bus Commuters Departing on Typical Weekday West Side of North Torrey Pines Road at Torrey Pines Scenic Drive: Route 301

	6am	7am	8am	9am	10am		-	1pm	2pm	3pm	4pm	5pm	6pm	7pm	8pm	9pm	Total	Percentage
	to	to	to	to	to	to	to	to	to	to	to	to	to	to	to	to		of Tatal Daa
	7am	8am	9am	Tuam	Tiam	12pm	1pm	2pm	3pm	4pm	5pm	6pm	7pm	8pm	9pm	10pm		Total Bus Commuters
Winter 2001	0	0	0	0	0	0	0	0	0	0	0	0	0	0	0	0	0	Commuters
							0	0	0	0	0	0	0		0	-	1	1009/
Winter 2002	0	0	0	0	0	0	0	0	0	1	0	0	0	0	0	0	1	100%
Winter 2003																		
Winter 2004																		
Winter 2005																		
Winter 2006																		
Winter 2007																		
Winter 2008																		
Winter 2009																		
Winter 2010																		
Winter 2011																		
Winter 2012																		
Winter 2013																		
Winter 2014																		
Winter 2015																		
Winter 2016																		
Winter 2017																		
Winter 2018																		
Winter 2019																		
Winter 2020																		

University of California, San Diego Survey of Pedestrian and Vehicular Traffic Bus Commuters Departing on Typical Weekday West Side of North Torrey Pines Road at Torrey Pines Scenic Drive: Total Bus Commuters: Volumes



University of California, San Diego Survey of Pedestrian and Vehicular Traffic Bus Commuters Departing on Typical Weekday West Side of North Torrey Pines Road at Torrey Pines Scenic Drive: Total Bus Commuters

	6am	7am	8am	9am to	10am	11am	12pm to	1pm to	2pm to	3pm to	4pm	5pm	6pm	7pm	8pm	9pm to	Total
	to 7am	to 8am	to 9am	10am	to 11am	to 12pm		2pm	3pm		to 5pm	to 6nm	to 7pm	to 8pm	to Opm	10pm	
	7 am	oann	Jain	Tuain	Train	izpin	1pm	zpin	Shin	4pm	Shin	6pm	<i>i</i> pin	opin	9pm	ropin	
Winter 2001	0	0	0	0	0	0	0	0	0	0	0	0	0	0	0	0	0
Winter 2002	0	0	0	0	0	0	0	0	0	1	0	0	0	0	0	0	1
Winter 2003	0	0	0	0	0	0	0	0	0	0	0	0	0	0	0	0	0
Winter 2004	0	0	0	0	0	0	0	0	0	0	0	0	0	0	0	0	0
Winter 2005	0	0	0	0	0	0	0	0	0	0	0	0	0	0	0	0	0
Winter 2006	0	0	0	0	0	0	0	0	0	0	0	0	0	0	0	0	0
Winter 2007	0	0	0	0	0	0	0	0	0	0	0	1	0	0	0	0	1
Winter 2008	0	0	0	0	0	0	0	0	0	0	0	1	0	0	0	0	1
Winter 2009	0	0	0	0	0	0	0	0	1	0	0	4	1	0	0	0	6
Winter 2010	0	0	0	0	0	1	0	3	0	0	1	2	0	0	0	0	7
Winter 2011	0	0	0	2	0	0	0	2	0	5	1	2	2	0	0	0	14
Winter 2012	0	1	0	0	0	1	0	0	0	0	2	3	1	0	0	0	8
Winter 2013	0	0	0	0	0	0	0	0	0	2	0	5	2	0	0	0	9
Winter 2014	0	0	2	0	0	2	0	0	0	0	0	2	0	0	0	0	6
Winter 2015	0	0	0	2	0	0	1	1	1	0	3	3	1	0	0	1	13
Winter 2016	0	1	0	1	0	1	1	0	6	1	1	1	2	1	0	0	16
Winter 2017																	
Winter 2018																	
Winter 2019																	
Winter 2020																	