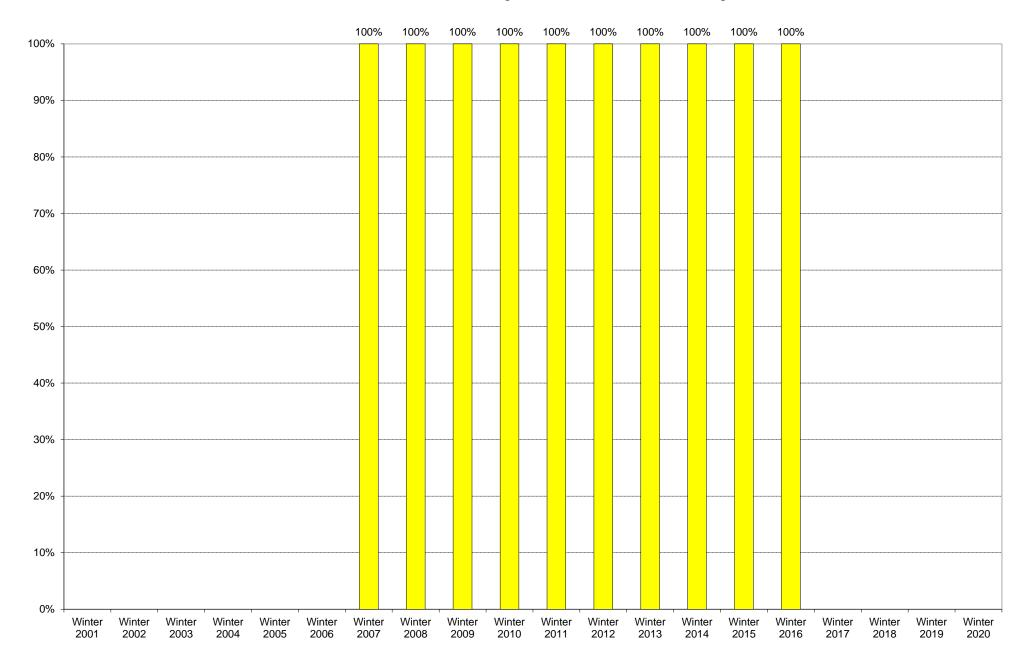
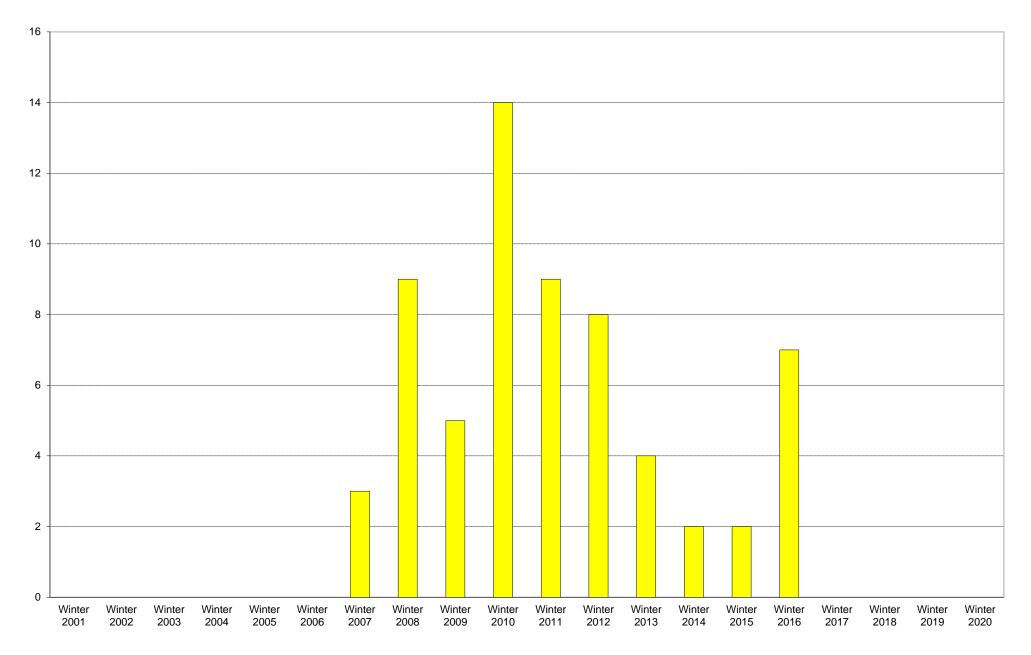
## University of California, San Diego Survey of Pedestrian and Vehicular Traffic Bus Commuters Departing on Typical Weekday North Side of Scholars Drive South at Revelle College Drive: Route 101: Percentage of Total Bus Commuters



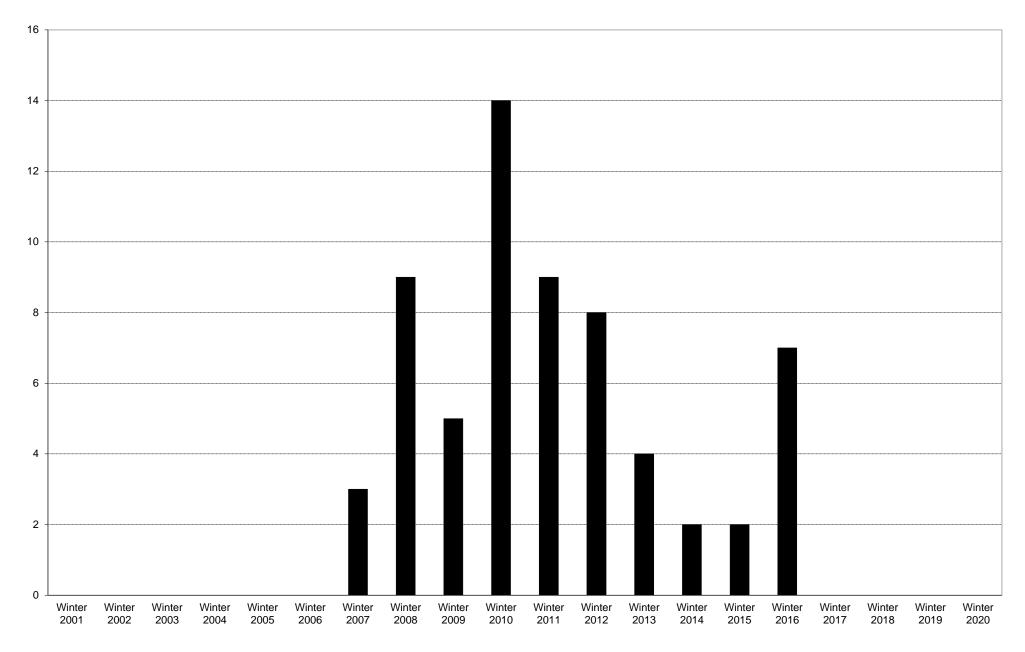
University of California, San Diego Survey of Pedestrian and Vehicular Traffic Bus Commuters Departing on Typical Weekday North Side of Scholars Drive South at Revelle College Drive: Route 101: Volumes



## University of California, San Diego Survey of Pedestrian and Vehicular Traffic Bus Commuters Departing on Typical Weekday North Side of Scholars Drive South at Revelle College Drive: Route 101

	6am to	7am to	8am to	9am to	10am to	11am to	12pm to	1pm to	2pm to	3pm to	4pm to	5pm to	6pm to	7pm to	8pm to	9pm to	Total	Percentage of
	7am	8am	9am	10am		12pm	1pm	2pm	3pm	4pm	5pm	6pm	7pm	8pm	9pm	10pm		Total Bus
		••••	•••••					-p	••••		••••	•••••		••••	••••			Commuters
Winter 2001																		
Winter 2002																		
Winter 2003																		
Winter 2004																		
Winter 2005																		
Winter 2006																		
Winter 2007	0	0	0	0	0	0	0	0	0	2	0	0	1	0	0	0	3	100%
Winter 2008	0	0	0	0	0	0	0	0	4	0	0	4	0	0	0	1	9	100%
Winter 2009	0	0	0	1	0	1	0	0	0	2	0	0	1	0	0	0	5	100%
Winter 2010	0	0	0	0	0	1	2	1	0	4	0	3	2	1	0	0	14	100%
Winter 2011	1	0	0	0	1	0	0	2	0	1	0	2	1	1	0	0	9	100%
Winter 2012	0	1	0	0	0	0	0	1	0	2	1	2	1	0	0	0	8	100%
Winter 2013	0	0	0	0	0	1	0	0	0	0	1	0	2	0	0	0	4	100%
Winter 2014	0	0	0	0	0	0	1	0	0	1	0	0	0	0	0	0	2	100%
Winter 2015	0	0	0	0	0	0	0	0	0	2	0	0	0	0	0	0	2	100%
Winter 2016	0	0	0	0	0	1	0	0	0	4	0	2	0	0	0	0	7	100%
Winter 2017																		
Winter 2018																		
Winter 2019																		
Winter 2020																		

## University of California, San Diego Survey of Pedestrian and Vehicular Traffic Bus Commuters Departing on Typical Weekday North Side of Scholars Drive South at Revelle College Drive: Total Bus Commuters: Volumes



## University of California, San Diego Survey of Pedestrian and Vehicular Traffic Bus Commuters Departing on Typical Weekday North Side of Scholars Drive South at Revelle College Drive: Total Bus Commuters

	6am	7am	8am	9am	10am	11am	12pm	1pm	2pm	3pm	4pm	5pm	6pm	7pm	8pm	9pm	Total
	to 7am	to 8am	to	to 10om	to 11om	to 12nm	to 1nm	to 2nm	to 2nm	to 4nm	to 5nm	to 6nm	to Znm	to Snm	to Onm	to 10nm	
	<i>i</i> am	oam	9am	10am	11am	12pm	1pm	2pm	3pm	4pm	5pm	6pm	7pm	8pm	9pm	10pm	
Winter 2001																	
Winter 2002																	
Winter 2003																	
Winter 2004																	
Winter 2005																	
Winter 2006																	
Winter 2007	0	0	0	0	0	0	0	0	0	2	0	0	1	0	0	0	3
Winter 2008	0	0	0	0	0	0	0	0	4	0	0	4	0	0	0	1	9
Winter 2009	0	0	0	1	0	1	0	0	0	2	0	0	1	0	0	0	5
Winter 2010	0	0	0	0	0	1	2	1	0	4	0	3	2	1	0	0	14
Winter 2011	1	0	0	0	1	0	0	2	0	1	0	2	1	1	0	0	9
Winter 2012	0	1	0	0	0	0	0	1	0	2	1	2	1	0	0	0	8
Winter 2013	0	0	0	0	0	1	0	0	0	0	1	0	2	0	0	0	4
Winter 2014	0	0	0	0	0	0	1	0	0	1	0	0	0	0	0	0	2
Winter 2015	0	0	0	0	0	0	0	0	0	2	0	0	0	0	0	0	2
Winter 2016	0	0	0	0	0	1	0	0	0	4	0	2	0	0	0	0	7
Winter 2017																	
Winter 2018																	
Winter 2019																	
Winter 2020																	