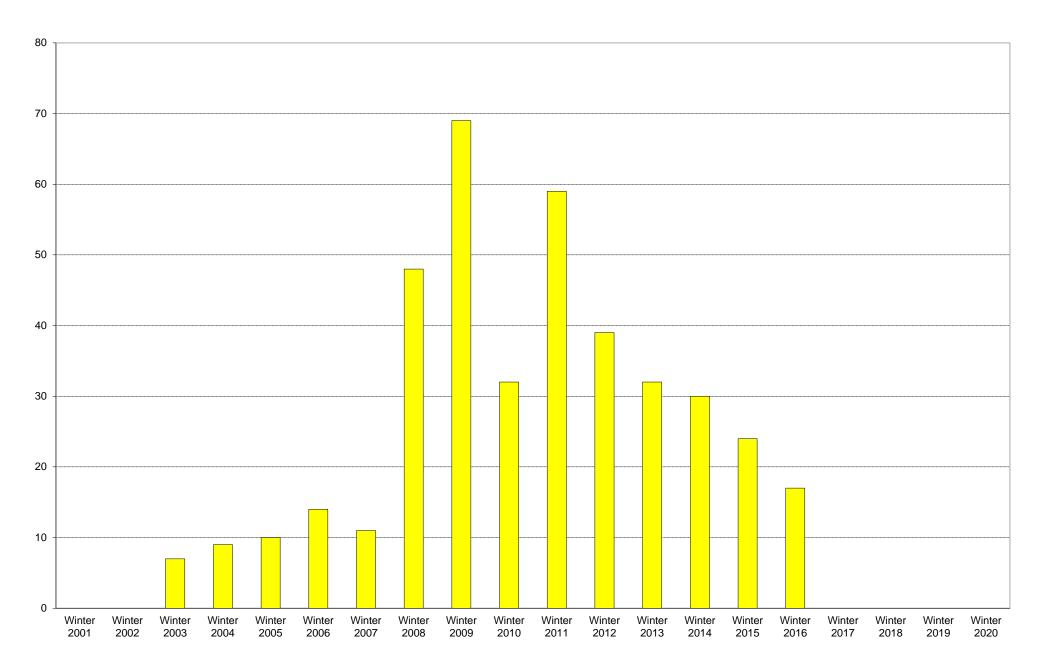
## University of California, San Diego Survey of Pedestrian and Vehicular Traffic Bus Commuters Arriving on Typical Weekday West Side of Torrey Pines Road at Muir College Drive: Route 101: Percentage of Total Bus Commuters



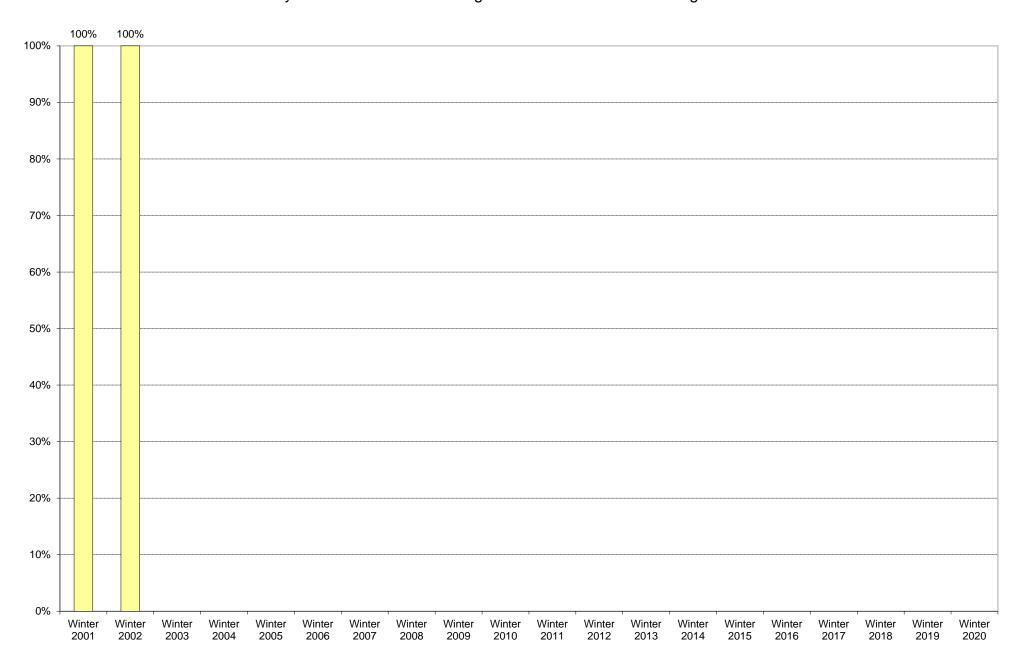
University of California, San Diego Survey of Pedestrian and Vehicular Traffic Bus Commuters Arriving on Typical Weekday West Side of Torrey Pines Road at Muir College Drive: Route 101: Volumes



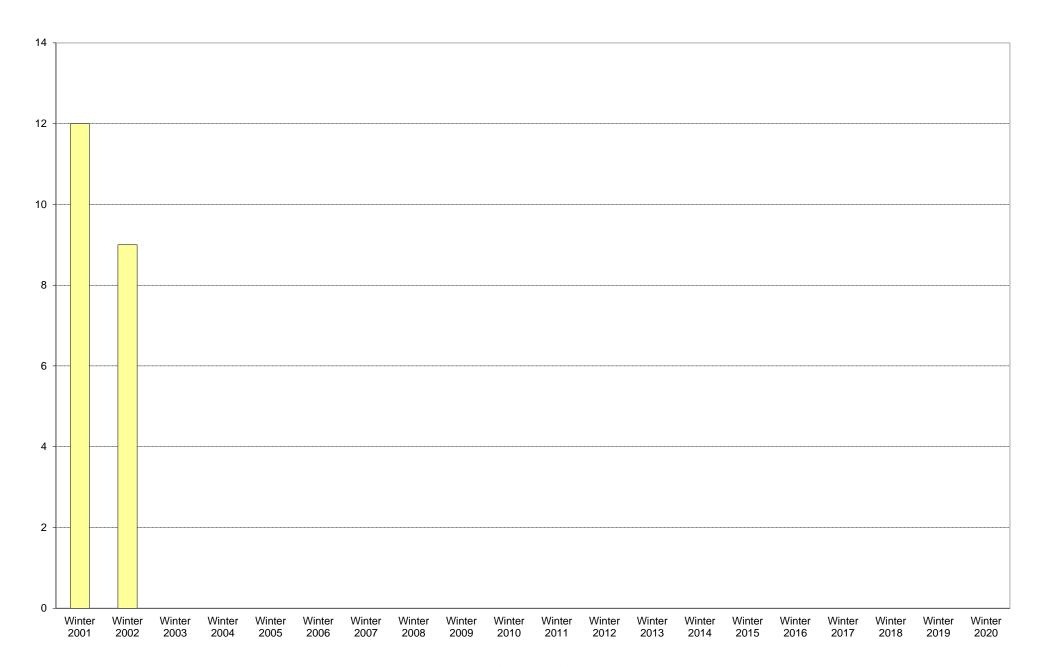
## University of California, San Diego Survey of Pedestrian and Vehicular Traffic Bus Commuters Arriving on Typical Weekday West Side of Torrey Pines Road at Muir College Drive: Route 101

	6am to	7am to	8am to	9am to	10am to	11am to	12pm to	1pm to	2pm to	3pm to	4pm to	5pm to	6pm to	7pm to	8pm to	9pm to	Total	Percentage of
	7am	8am	9am	10am	11am	12pm	1pm	2pm	3pm	4pm	5pm	6pm	7pm	8pm	9pm	10pm		Total Bus Commuters
Winter 2001																		
Winter 2002																		
Winter 2003	0	0	2	1	2	1	0	0	1	0	0	0	0	0	0	0	7	100%
Winter 2004	0	0	0	0	0	3	0	1	3	1	0	1	0	0	0	0	9	100%
Winter 2005	0	0	0	0	1	5	0	2	0	1	0	1	0	0	0	0	10	100%
Winter 2006	3	0	0	0	3	3	5	0	0	0	0	0	0	0	0	0	14	100%
Winter 2007	0	2	3	0	0	2	1	1	1	1	0	0	0	0	0	0	11	100%
Winter 2008	1	4	14	10	3	5	3	3	1	3	1	0	0	0	0	0	48	100%
Winter 2009	3	10	27	9	6	4	1	2	3	1	2	1	0	0	0	0	69	100%
Winter 2010	2	2	14	2	3	2	1	1	2	0	1	1	1	0	0	0	32	100%
Winter 2011	3	1	26	11	1	4	3	2	3	1	1	1	2	0	0	0	59	100%
Winter 2012	0	6	6	9	6	4	0	1	1	2	2	0	2	0	0	0	39	100%
Winter 2013	0	7	3	5	5	6	2	0	0	0	1	1	0	2	0	0	32	100%
Winter 2014	0	0	10	9	2	1	0	2	2	1	2	0	0	0	1	0	30	100%
Winter 2015	0	3	4	5	5	0	1	0	0	0	6	0	0	0	0	0	24	100%
Winter 2016	0	1	3	3	4	2	1	0	0	0	1	1	0	1	0	0	17	100%
Winter 2017																		
Winter 2018																		
Winter 2019																		
Winter 2020																		

# University of California, San Diego Survey of Pedestrian and Vehicular Traffic Bus Commuters Arriving on Typical Weekday West Side of Torrey Pines Road at Muir College Drive: Route 301: Percentage of Total Bus Commuters



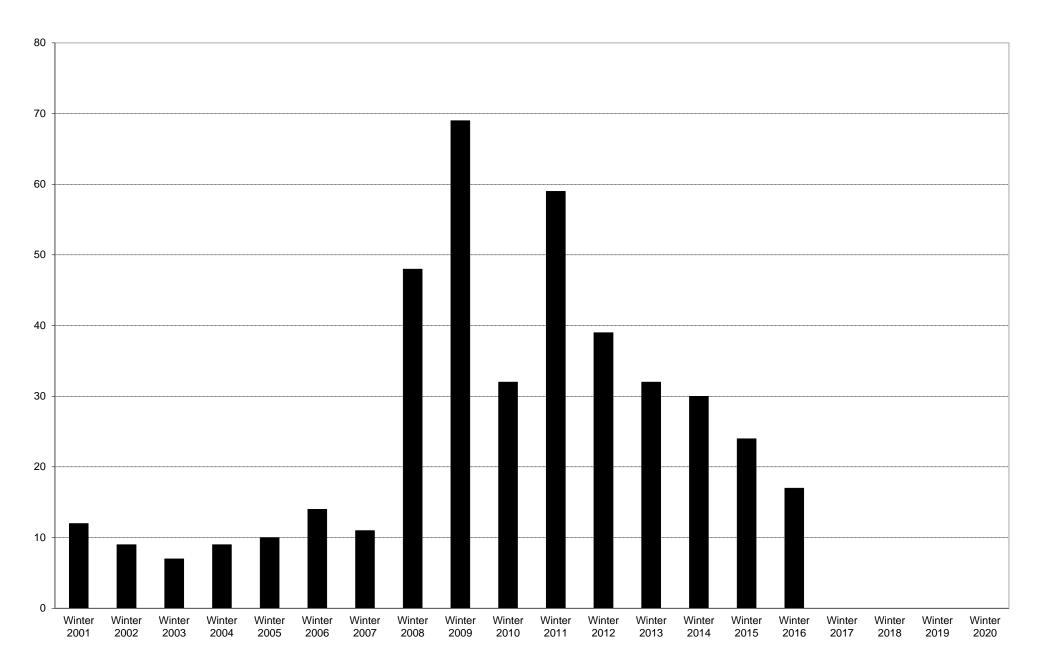
## University of California, San Diego Survey of Pedestrian and Vehicular Traffic Bus Commuters Arriving on Typical Weekday West Side of Torrey Pines Road at Muir College Drive: Route 301: Volumes



## University of California, San Diego Survey of Pedestrian and Vehicular Traffic Bus Commuters Arriving on Typical Weekday West Side of Torrey Pines Road at Muir College Drive: Route 301

	6am to	7am to	8am to	9am to	10am to	11am to	12pm to	1pm to	2pm to	3pm to	4pm to	5pm to	6pm to	7pm to	8pm to	9pm to	Total	Percentage of
	7am	8am	9am	10am	11am		1pm	2pm	3pm	4pm	5pm	6pm	7pm	8pm	9pm	10pm		Total Bus
																		Commuters
Winter 2001	0	1	5	2	1	0	2	0	1	0	0	0	0	0	0	0	12	100%
Winter 2002	0	0	4	0	3	0	1	1	0	0	0	0	0	0	0	0	9	100%
Winter 2003																		
Winter 2004																		
Winter 2005																		
Winter 2006																		
Winter 2007																		
Winter 2008																		
Winter 2009																		
Winter 2010																		
Winter 2011																		
Winter 2012																		
Winter 2013																		
Winter 2014																		
Winter 2015																		
Winter 2016																		
Winter 2017																		
Winter 2018																		
Winter 2019																		
Winter 2020																		

#### University of California, San Diego Survey of Pedestrian and Vehicular Traffic Bus Commuters Arriving on Typical Weekday West Side of Torrey Pines Road at Muir College Drive: Total Bus Commuters: Volumes



## University of California, San Diego Survey of Pedestrian and Vehicular Traffic Bus Commuters Arriving on Typical Weekday West Side of Torrey Pines Road at Muir College Drive: Total Bus Commuters

	6am to	7am to	8am to	9am to	10am to	11am to	12pm to	1pm to	2pm to	3pm to	4pm to	5pm to	6pm to	7pm to	8pm to	9pm to	Total
	7am	8am	9am	10am	11am	12pm	1pm	2pm	3pm	4pm	5pm	6pm	7pm	8pm	9pm	10pm	
Winter 2001	0	1	5	2	1	0	2	0	1	0	0	0	0	0	0	0	12
Winter 2002	0	0	4	0	3	0	1	1	0	0	0	0	0	0	0	0	9
Winter 2003	0	0	2	1	2	1	0	0	1	0	0	0	0	0	0	0	7
Winter 2004	0	0	0	0	0	3	0	1	3	1	0	1	0	0	0	0	9
Winter 2005	0	0	0	0	1	5	0	2	0	1	0	1	0	0	0	0	10
Winter 2006	3	0	0	0	3	3	5	0	0	0	0	0	0	0	0	0	14
Winter 2007	0	2	3	0	0	2	1	1	1	1	0	0	0	0	0	0	11
Winter 2008	1	4	14	10	3	5	3	3	1	3	1	0	0	0	0	0	48
Winter 2009	3	10	27	9	6	4	1	2	3	1	2	1	0	0	0	0	69
Winter 2010	2	2	14	2	3	2	1	1	2	0	1	1	1	0	0	0	32
Winter 2011	3	1	26	11	1	4	3	2	3	1	1	1	2	0	0	0	59
Winter 2012	0	6	6	9	6	4	0	1	1	2	2	0	2	0	0	0	39
Winter 2013	0	7	3	5	5	6	2	0	0	0	1	1	0	2	0	0	32
Winter 2014	0	0	10	9	2	1	0	2	2	1	2	0	0	0	1	0	30
Winter 2015	0	3	4	5	5	0	1	0	0	0	6	0	0	0	0	0	24
Winter 2016	0	1	3	3	4	2	1	0	0	0	1	1	0	1	0	0	17
Winter 2017																	
Winter 2018																	
Winter 2019																	
Winter 2020																	