University of California, San Diego Bicycle Parking Survey, Fall 2016 University-wide: Supply

	In	verted	U			Wave	•					Wh	eel S	lot					G	Grid				Bo	llard		То	tal
	Capacity per Rack	Total Racks	Total Capacity		Capacity per Rack		Total Racks	Total Capacity				Capacity per Rack			Total Racks	U U			Capacity per Rack		Total Racks	Total Capacity		Capacity per Kack	Total Racks	Total Capacity	Total Racks	Total Capacity
	2			3	5 7	9 1	1		1 2	23	45	6 7	8 9) 14	15		5	69	11	15 18	8		1	2				
University of California, San Diego	2690	2690	5380	0	18 19	14	4 55	393	0 3	3 1	33	3 6	31 2	2 1	1 5	4 39 [.]	1 1	1 1	1	1	1 6	64	48	814	862	1676	3667	7904

University of California, San Diego Bicycle Parking Survey, Fall 2016 By Location: Supply

Location	In	verted	U				Wa	/e							W	heel	Slo	t							Grid					Bo	llard		To	tal
	Capacity per Rack	Total Racks	Total Capacity		Constitute and Deal	Capacity per Race			Total Racks	Total Capacity					Capacity per Rack					Total Racks	Total Capacity			Capacity per Rack			Total Racks	Total Capacity		Capacity per Rack	Total Racks	Total Capacity	Total Racks	Total Capacity
	2			3	5	7	9	11			1	23	4	5	6 7	8	9	14	15			5 6	9	11	15	18			1	2				
La Jolla Campus	2642	2642	5284	0	18	19	12	4	53	375	0	2 1	2	3	3 5	26	2	1	1	46	338	1 1	1	0	1	1	5	53	6	814	820	1634	3566	7684
Medical Center Hillcrest	48	48	96	0	0	0	2	0	2	18	0	1 0) 1	0	0 1	5	0	0	0	8	53	0 0	0 (1	0	0	1	11	42	0	42	42	101	220

University of California, San Diego Bicycle Parking Survey, Fall 2016 By Area: Supply

Area	In	verted	U			١	Nav	е							Whe	el S	lot							Gri	d				Bo	llard		То	tal
	Capacity per Rack	Total Racks	Total Capacity		Capacity per Rack				Total Racks	Total Capacity					Capacity per Kack				Total Racks	Total Capacity			Capacity per Rack			Total Racks	Total Capacity		Capacity per Kack	Total Racks	Total Capacity	Total Racks	Total Capacity
	2			3	5	7	9	11			1 2	23	4 !	56	7	8 9) 14	4 1	5		5	6	9 1 [.]	1 15	5 18			1	2				
Scripps Institution of Oceanography	40	40	80	0	0	3	0	0	3	21	0 (0 (0 (0 0	0	4 () () (0	4 32	2 0	0	0 () () (0	0	0	0	0	0	47	133
West Campus	2427	2427	4854	0	17	16	12	4	49	349	0 2	2 1	2 3	33	5	21 2	2 1	1 (0 4	283	3 1	1	1 () 1	1	5	53	6	795	801	1596	3322	7135
East Campus	175	175	350	0	1	0	0	0	1	5	0 (0 0	0 (0 0	0	1 () () ′	1	2 23	3 0	0	0 () () (0	0	0	19	19	38	197	416
Medical Center Hillcrest	48	48	96	0	0	0	2	0	2	18	0	1 0	1 (0 0	1	5 () () (0	3 53	3 0	0	0	1 () (1	11	42	0	42	42	101	220

University of California, San Diego Bicycle Parking Survey, Fall 2016 By Neighborhood: Supply

Neighborhood	١n	/erted	IU		V	lave								Whe	el S	Slot								Grid					Bol	lard		Тс	tal
	Capacity per Rack	Total Racks	Total Capacity		Capacity per Rack		Total Racks	Total Capacity						Capacity per Rack					Total Racks	Total Capacity			Capacity per Rack			Total Racks	Total Capacity		Capacity per Kack	Total Racks	Total Capacity	Total Racks	Total Capacity
010.0	2		50	3 5		11	0		1	2	-		56		-	9 1	4 '	15		0.4	5		11	15	18	0	0	1	2			04	00
SIO South SIO West	28	28 5	56		0 0	0	0		0 0	0	0	0 (0 0	3	0	0	0	3	24	•	0 0	0	0	0	0	0	0	0	0	0	31	80
SIO West SIO Hillside	5	5	10 14	00	0 0	0	0	C	0 0	0	0	0 0			0	0	0	0	1	0	0	0 0	0	0	0	0	0	0	0	0	0	5	10
	0	0	14	0 0	2 0	0	3	21		0	0				0	0	0	0	0	0	0		0	0	0	0	0	0	0	0	0	3	22 21
Aquarium Theatre District	9	9	0 18	0 0	3 0	0	0	21		0	0				0	0	0	0	0	0	0		0	0	0	0	0	0	0	0	0	0	∠⊺ 18
Revelle College	281	281		0 0	0 0	0	3	15		0	0				1	0	0	0	2	15	0		0	0	1	1	18	0	155	155	210	442	920
Muir College	201	201	404	0 3	0 0		3	20		•	0				1	0	0	0	- 2	10	0		0	0	0	0	10	0	171	171	342	378	774
Marshall College	111	111	222	0 0	0 0		0			2	0	2 (6	0	0	0	10	60	0		0	0	0	0	0	6	209	215		336	706
Roosevelt College	212	212	424	0 0	0 0		0	0		0	0	2 (2	0	0	0	2	16	0		0	1	0	1	15	0	32	32	64		519
North Campus	322	322	644	0 2	0 0	0	2	10	, v	0	0	0 0			0	0	0	0	0	0	0		0	0	0	0	0	0	0	0	0		654
North Torrey Pines and Glider Port	16	16	32	0 0	0 0	0	0		0	-	0	0 0	0 2	2 0	1	0	0	0	3	20	1	1 1	0	0	Ő	3	20	0	0	0	0	22	72
Warren College	365	365	730		16 8	0	28	204		-	0	0	1 1	1 0	1	0	0	0	3	19	0	0 0	0	0	0	0	0	0	52	52	104		1057
Campus Services Complex	4	4	8	0 1	0 0	0	1	5	-	0	1	0 (0 0) 1	1	0	1	0	4	32	0	0 0	0	0	0	0	0	0	0	0	0	9	45
Sixth College	260	260	520	0 3	0 0	4	7	59	0	0	0	0 2	2 0) 1	6	0	0	0	9	65	0	0 0	0	0	0	0	0	0	176	176	352	452	996
School of Medicine	202	202	404	0 0	04	0	4	36	6 0	0	0	0 (0 0) 1	1	0	0	0	2	15	0	0 0	0	0	0	0	0	0	0	0	0	208	455
University Center	443	443	886	0 0	0 0	0	0	(0	0	0	0 (0 0) 1	1	2	0	0	4	33	0	0 0	0	0	0	0	0	0	0	0	0	447	919
East Campus Academic	62	62	124	0 0	0 0	0	0	C	0 0	0	0	0 (0 0	0 0	0	0	0	1	1	15	0	0 0	0	0	0	0	0	0	0	0	0	63	139
Health Sciences	113	113	226	0 1	0 0	0	1	5	5 0	0	0	0 (0 0	0 0	1	0	0	0	1	8	0	0 0	0	0	0	0	0	0	19	19	38	134	277
Medical Center Hillcrest	48	48	96	0 0	0 2	0	2	18	8 0	1	0	1 (0 0) 1	5	0	0	0	8	53	0	0 0	1	0	0	1	11	42	0	42	42	101	220

University of California, San Diego Bicycle Parking Survey, Fall 2017 By Facility: Supply

Facility	In	verted	IU		Wave	;		Wheel Slot			Grid	B	ollard		То
	Capacity per Rack	Total Racks	Total Capacity	Capacity per Rack		Total Racks	oral Capacity	Capacity per Rack	otal Kacks	Total Capacity	Capacity per Rack Total Racks Total Capacity	Capacity per Rack	Total Racks Total Canacity	vial Capacity	Total Racks
			Ĕ						<u> </u>					-	Ĕ
	2			3 5 7	9 11			1 2 3 4 5 6 7 8 9 14 15			5 9 10 11 15 17 18	1 :	2		
				1				South		_		-			
Center for Coastal Studies	_	0				0	0		0	0	0 0		0	0	0
Eckart Building	5		10			0	0		0	0	0 0		0	0	5
Hubbs Hall		0	0			0	0	2	2	16	0 0		0	0	2
Kaplan Lab		0	0			0	0	1	1	8	0 0		0	0	1
Marine Ecosystem Sensing, Observation and Modeling	5		10			0	0		0	0	0 0		0	0	5
Marine Sciences Development Center – Building A		0	0			0	0		0	0	0 0		0	0	0
Marine Sciences Development Center – Building B		0	0			0	0		0	0	0 0		0	0	0
Marine Sciences Development Center – Building C		0	0			0	0		0	0	0 0		0	0	0
Marine Sciences Development Center – Building D		0	0			0	0		0	0	0 0		0	0	0
New Scripps		0	0			0	0		0	0	0 0		0	0	0
Old Director's House		0	0			0	0		0	0	0 0		0	0	0
Old Scripps		0	0			0	0		0	0	0 0		0	0	0
Ritter Hall	4	4	8			0	0		0	0	0 0		0	0	4
Robert Paine Scripps Forum – Auditorium		0	0			0	0		0	0	0 0		0	0	0
Robert Paine Scripps Seaside Forum Meeting Rooms		0	0			0	0		0	0	0 0		0	0	0
Robert Paine Scripps Seaside Forum Service Building		0	0			0	0		0	0	0 0		0	0	0
Roger Revelle Student Center		0	0			0	0		0	0	0 0		0	0	0
Scholander Hall		0	0			0	0		0	0	0 0		0	0	0
Scripps Director's Office		0	0			0	0		0	0	0 0		0	0	0
Scripps Pier Laboratory		0	0			0	0		0	0	0 0		0	0	0
Sumner Auditorium		0	0			0	0		0	0	0 0		0	0	0
Sverdrup Hall	10					0	0		0	0	0 0		0	0	10
Thomas Wayland Vaughan Hall	4	4	8			0	0		0	0	0 0		0	0	4
				P			SIC) West		-				-	
IGPP – Munk Laboratory		0	0			0	0		0	0	0 0		0	0	0
IGPP 1000 – Revelle Laboratory	3		6			0	0		0	0	0 0		0	0	3
IGPP 2000 – Revelle Laboratory	-	0	0			0	0		0	0	0 0		0	0	0
IGPP 3000 – Revelle Laboratory	2		4			0	0		0	0	0 0		0	0	2
IGPP 4000 – Revelle Laboratory		0	0			Ő	0		0	0	0 0		0	0	0
Isaacs Hall		0	0			0	0		0	0	0 0		0	0	0
Martin Johnson House		0	0			0	0		0	0	0 0		0	0	0
T-25 Cottage		0	0			0	0		0	0	0 0		0	0	0
T-30 Cottage		0	0			0	0		0	0	0 0		0	0	0
T-31 Cottage		0				0	0		0	0	0 0		0	0	0
1-31 Collage		0	0			U	0		0	U	0 0		0	0	0

Facility	Inverted U	Wave	Wheel Slot	Grid	Bollard To
	Capacity per Rack Total Racks Total Capacity	Capacity per Rack Total Racks Total Capacity	Capacity per Rack Total Racks Total Capacity	Capacity per Rach Total Racks Total Capacity	Capacity per Rach Total Racks Total Capacity Total Racks
	2	3 5 7 9 11	1 2 3 4 5 6 7 8 9 14 15	5 9 10 11 15 17 18	1 2
		-	Hillside		
Deep Sea Drilling Building C Deep Sea Drilling East Deep Sea Drilling West Fred N. Spiess Hall Keck Oceanographic and Atmospheric Research – 1 Keck Oceanographic and Atmospheric Research – 2 Keck Oceanographic and Atmospheric Research – 3 Nierenberg Hall	$ \begin{array}{cccccccccccccccccccccccccccccccccccc$	0 0 0 0 0 0 0 0 0 0 0 0 0 0 0 0	1 1 8 0 0 0 0 0 0 0 0 0 0 0 0 0 0	0 0 0 0 0 0 0 0 0 0 0 0 0 0 0 0	$\begin{array}{cccccc} 0 & 0 & 0 \\ 0 & 0 & 0 \\ 0 & 0 & 1 \\ 0 & 0 & 4 \\ 0 & 0 & 3 \\ 0 & 0 & 0 \\ 0 & 0 & 0 \\ 0 & 0 & 0 \\ 0 & 0 &$
Ocean Drilling Program Core Building	0 0	0 0	0 0	0 0	0 0 0
			uarium		
Birch Aquarium at Scripps Corallina Eelgrass Kelp	0 0 0 0 0 0		0 0	0 0 0 0	0 0 3 0 0 0 0 0 0 0 0 0
Limu	0 0				0 0 0
Nori	0 0	0 0	0 0	0 0	0 0 0
Rockweed	0 0		0 0	0 0	0 0
		Theat	tre District		
James' Place Joan and Irwin Jacobs Center for La Jolla Playhouse Mandell Weiss Forum Mandell Weiss Theatre Mandell Weiss Theatre Shop Molli and Arthur Wagner Dance Building	$ \begin{array}{cccccccccccccccccccccccccccccccccccc$	0 0 0 0 0 0 0 0 0 0 0 0		0 0 0 0 0 0 0 0	0 0 0 0 0 0 0 0 0 0 0 3 0 0 0 0 0 6
Area Liali	0 0				40 40 04 40
Argo Hall Atlantis Hall Beagle Hall Blake Hall	0 0 31 31 62 0 0 29 29 58	0 0 0 0 0			$\begin{array}{cccccccccccccccccccccccccccccccccccc$
Bonner Hall Central Utilities Plant	21 21 42 0 0	0 0 0	0 0 0 0	0 0 0 0	0 0 21 0 0 0
Challenger Hall Charles David Keeling Apartments 1 Charles David Keeling Apartments 2 Charles David Keeling Apartments 3 Che Cafe Discovery Hall	9 9 18 0 0 0 0 0 0 2 2 4 20 20 40	0 0 0 0 0 0 0 0 0 0	0 0 0 0 0 0 0 0	0 0 0 0 0 0 0 0	0 0 9 9 9 18 9 3 3 6 3 44 44 88 44 0 0 2 49 49 98 69

Facility		rerted	U		Wave			Wheel	Slot				Gri	Id	_		Boll	ard	
	Capacity per Rack	Total Racks	Total Capacity	Capacity per Rack	Total Racks	Total Capacity		Capacity per Rack		Total Racks	Total Capacity		Capacity per Rack			Total Capacity	Capacity per Rack	Total Racks	Total Capacity
	2			3 5 7			1 2 3 4 5	678	9 14			5 9 10	11 15	17 18			1 2		
Galathea Hall	19	19	38			0 0				0	-				0	0		0	0
Galbraith Hall	29	29	58			0 0				0					0	0		0	0
Housing, Dining and Hospitality Services	4	4	8			0 0				0	-				0	0		0	0
Mayer Hall	6	6	12	3		3 15				0				1		18		0	0
Mayer Hall Addition		0	0			0 0				0	-				0	0		0	0
Meteor Hall	11	11	22			0 0				0					0	0		0	0
Natural Sciences Building	20	20	40			0 0				0	-				0	0		0	0
Pacific Hall *		0	0			0 0				0					0	0		0	0
Revelle College Provost Office	3	3	6			0 0				0	-				0	0		0	0
64 Degrees		0	0			0 0				0					0	0	12		24
Urey Hall *	13	13	26			0 0		1 1		2					0	0		0	0
Urey Hall Office Addition		0	0			0 0				0	-				0	0		0	0
York Hall	64	64	128			0 0	_			0	0				0	0		0	0
							College												
Applied Physics and Mathematics	23	23	46	2		2 10				0	-				0	0		0	0
Biology Building	8	8	16			0 0				0					0	0		0	0
Faculty Club Expansion		0	0			0 0				0	-				0	0		0	0
Humanities and Social Sciences	34	34	68			0 0				0	-				0	0		0	0
Ida and Cecil Green Faculty Club	3	3	6			0 0				0	-				0	0		0	0
Main Gymnasium	22	22	44			0 0				0	-				0	0		0	0
Mandeville Center	31	31	62	2		2 10				0	-				0	0		0	0
Mandler Hall	9	9	18			0 0		1		1	~				0	0		0	0
McGill Hall	10	10	20			0 0				0	-				0	0		0	0
Muir Basketball and Tennis Courts		0	0			0 0				0					0	0		0	0
Natatorium	13	13	26			0 0				0	-				0	0		0	0
Porter's Pub and Stage *	6	6	12			0 0				0					0	0		0	0
Recreation Gymnasium		0	0			0 0				0	-				0	0		0	0
Stewart Commons	22		44			0 0				0	-				0	0	9	9	18
Stewart Commons Annex		0	0			0 0				0	-				0	0		0	0
Student Center A – Building A	7	7	14			0 0				0	-				0	0		0	0
Student Center A – Building C	2	2	4			0 0				0	-				0	0		0	0
Student Center A – Building EN		0	0			0 0				0	-				0	0		0	0
Student Center A – Building ES		0	0			0 0				0					0	0		0	0
Student Center A – Building F	10	10	20			0 0				0	-				0	0		0	0
Student Center A – Building G		0	0			0 0				0	-				0	0		0	0
Student Center A – Building H	2	2	4			0 0				0	-				0	0		0	0
Student Center B		0	0			0 0				0	-				0	0		0	0
Tamarack Apartments East		0	0			0 0				0					0	0		10	20
Tamarack Apartments West		0	0	I		0 0				0	0				0	0	8	8	16

Facility	Inve	erted	U		Wave	e		Wheel Slot	Grid		Bollard		То
	Capacity per Rack	Total Racks	Total Capacity	Capacity per Rack		Total Racks	Total Capacity	Capacity per Rack Total Racks Total Capacity	Capacity per Rack Total Racks Total Capacity	Capacity per Rack	Total Racks	Total Capacity	Total Racks
	2			3 5 7	9 11			1 2 3 4 5 6 7 8 9 14 15	5 9 10 11 15 17 18	1	2		
Tenaya Hall		0	0			0	0	0 0		0	39 39	78	39
Tioga Hall		0	0			0		0 0		0	61 61	122	61
Tuolumne Apartments – S House East		0	0			0	0	0 0	0	0	0	0	0
Tuolumne Apartments – S House Laundry		0	0			0	0	0 0	0	0	0	0	0
Tuolumne Apartments – S House North		0	0			0	0	0 0	0	0	0	0	0
Tuolumne Apartments – S House South		0	0			0	0	0 0	0	0	0	0	0
Tuolumne Apartments – S House West		0	0			0	0	0 0	0	0	0	0	0
Tuolumne Apartments – T House East		0	0			0	0	0 0	0	0	8 8	16	8
Tuolumne Apartments – T House North		0	0			0	0	0 0	0	0	36 36	72	36
Tuolumne Apartments – T House South		0	0			0	0	0 0	0	0	0	0	0
Tuolumne Apartments – T House West		0	0			0	0	0 0	0	0	0	0	0
						Ma	arsh	all College					
101 Marshall College		0	0			0	0	0 0		0	0	0	0
102 Marshall College		0	0			0	0	0 0	0	0	0	0	-
103 Marshall College	7	7	14			0	0	0 0		0	0	0	7
103A Marshall College		0	0			0	-	0 0	-	0	0	0	0
Cognitive Science Building	16	16	32			0	0	0 0	0	0	0	0	16
Communication Building	7	7	14			0	0	0 0	0	0	0	0	7
Economics Building	17	17	34			0	0	0 0	-	0	0	0	17
Eucalyptus Point		0	0			0	0	0 0		0	0	0	0
Extended Studies and Public Programs – Building A		0	0			0	0	0 0		0	0	0	0
Extended Studies and Public Programs – Building B		0	0			0	0	0 0	-	0	0	0	0
Extended Studies and Public Programs – Building C	1	1	2			0	0	0 0		0	0	0	1
Extended Studies and Public Programs – Building C Addition		0	0			0	0	0 0		0	0	0	0
Extended Studies and Public Programs – Building D	4	4	8			0	0	0 0		0	0	0	4
Extended Studies and Public Programs – Building E		0	0			0	0	0 0		0	0	0	0
Extended Studies and Public Programs – Building F		0	0			0	0	0 0		0	0	0	0
Extended Studies and Public Programs – Building G Replacement		0	0			0	0	0 0		0	0	0	0
Extended Studies and Public Programs – Building H		0	0			0	0	0 0		0	0	0	0
Extended Studies and Public Programs – Building J		0	0			0	0	0 0		0	0	0	0
Extended Studies and Public Programs – Building K		0	0			0	0	0 0	•	0	0	0	0
Extended Studies and Public Programs – Building L (Restrooms)		0	0			0	0	0 0		0	0	0	0
Extended Studies and Public Programs – Building M		0	0			0	0	0 0		0	0	0	0
Extended Studies and Public Programs – Building N		0	0			0	0	0 0		0	0	0	0
Extended Studies and Public Programs – Building O – East		0	0			0	0	0 0		0	0	0	0
Extended Studies and Public Programs – Building O – West		0	0			0	0	0 0		0	0	0	0
Extended Studies and Public Programs – Building P		0	0			0	0	0 0		0	0	0	0
Extended Studies and Public Programs – Building X		0	0			0	0	0 0		0	0	0	0
Extended Studies and Public Programs – Building Y		0	0			0	0	0 0		0	0	0	0
Extended Studies and Public Programs – Building Z		0	0			0	0	0 0	0	0	0	0	0

Goady Splace 5 5 10 <	Facility	Inve	rted	U	V	Vave				Whe	el Slo	ot			Grid		Bol	lard	То
Constraint C 0 0 0 1 1 2 3 5 7 9 14 15 1 15 1 <th1< th=""> 1 <th1< th=""> <th< td=""><td></td><td></td><td></td><td>ty</td><td>Rack</td><td></td><td>ťy</td><td></td><td></td><td>Rack</td><td></td><td></td><td></td><td>ťy</td><td>Rack</td><td>ty</td><td>Rack</td><td>ţ</td><td></td></th<></th1<></th1<>				ty	Rack		ťy			Rack				ťy	Rack	ty	Rack	ţ	
Constraint C 0 0 0 1 1 2 3 5 7 8 9 14 15 1 <t< td=""><td></td><td>per</td><td>ks</td><td>aci</td><td>ber</td><td>ks</td><td>aci</td><td></td><td></td><td>per</td><td></td><td></td><td>ks</td><td>aci</td><td>ks per</td><td>aci</td><td>ber</td><td>ks</td><td>k k</td></t<>		per	ks	aci	ber	ks	aci			per			ks	aci	ks per	aci	ber	ks	k k
Constraint C 0 0 0 1 1 2 3 5 7 8 9 14 15 17 18 1 2 1 1 2 1 1 2 1 1 2 1 1 2 1 1 2 1 1 2 1 1 2 1 1 2 1 1 2 1 1 2 1 1 2 1 1 2 1 <th1< th=""> 1 1 <</th1<>		ity	Rac	Cap	ity	Rac	Cap			ity			Rac	Cap	Rac	Cap	ity	Rac Cap	Rac
Constraint C 0 0 0 1 1 2 3 5 7 8 9 14 15 17 18 1 2 1 1 2 1 1 2 1 1 2 1 1 2 1 1 2 1 1 2 1 1 2 1 1 2 1 1 2 1 1 2 1 1 2 1 1 2 1 <th1< th=""> 1 1 <</th1<>		pac	[a]	tal (pac	al I				pac			al		pac pac		pac	tal (tal I
Pricede Lounge 0		Ca	ŏ	Tot	Ca	Tot	Τo			ပီ			Ĕ	Tot	To Ca	To	င်ခ	T of To	Hot
Goody Splace 5 5 0 <t< td=""><td></td><td>2</td><td></td><td></td><td>3 5 7 9</td><td></td><td></td><td>1 2</td><td>3 4 5</td><td>67</td><td>89</td><td>14 1</td><td>5</td><td></td><td>5 9 10 11 15 17 18</td><td></td><td>1 2</td><td></td><td></td></t<>		2			3 5 7 9			1 2	3 4 5	67	89	14 1	5		5 9 10 11 15 17 18		1 2		
Marshall Lower Apartments A 0	Fireside Lounge		0	0		C) 0						0	0	C	0		0	
Marshall Lower Apatments A 0 0 0 0 21 21 42 21 Marshall Lower Apatments C 0	Goody's Place	5	5	10		C) 0						0	0	C	0	4	4	
Marshall Lower Apartments B 0			0	0										0	C			0	
Marshall Lower Apartments C 0			0	0		C) 0						0	0	C	0			
Marshall Lower Apartments D 0 0 0 0 0 0 12 12 24 12 Marshall Lower Apartments F 0 0 0 0 0 0 12 12 24 12 Marshall Lower Apartments F 0 0 0 0 0 0 0 0 0 12 12 24 12 Marshall Upper Apartments F 0			0	0		C) 0						0	0	C				
Marshall Lower Apartments E 0 0 0 0 0 14 14 28 14 Marshall Upper Apartments G 0 0 0 0 0 0 12 24 12 24 12 24 12 24 12 24 12 24 12 24 12 24 12 24 12 24 12 24 12 24 12 24 12 24 12 24 12 24 12 24 12 24 14 14 12 24 14 14 14 12 24 14 Marshall Upper Apartments G 0 <t< td=""><td></td><td></td><td>0</td><td>0</td><td></td><td>C</td><td>) 0</td><td></td><td></td><td></td><td></td><td></td><td>0</td><td>0</td><td>C</td><td>0</td><td>17</td><td>17 3</td><td></td></t<>			0	0		C) 0						0	0	C	0	17	17 3	
Marshall Lower Apartments F 0			0	0		C) 0						0	0	C	0	12	12 2	
Marshall Upper Apartments G 0<	Marshall Lower Apartments E		0	0		C) 0						0	0	C	0			
Marshall Upper Apartments G 0	Marshall Lower Apartments F		0	0		C) 0						0	0	C	0	12	12 2	4 12
Marshall Upper Apartments J 0 <th0< td=""><td>Marshall Upper Apartments G</td><td></td><td>0</td><td>0</td><td></td><td>C</td><td>) 0</td><td></td><td></td><td></td><td></td><td></td><td>0</td><td>0</td><td>C</td><td>0</td><td>5</td><td>5 1</td><td>0 5</td></th0<>	Marshall Upper Apartments G		0	0		C) 0						0	0	C	0	5	5 1	0 5
Marshall Upper Apartments J 0 <th0< td=""><td>Marshall Upper Apartments H</td><td></td><td>0</td><td>0</td><td></td><td>C</td><td>) 0</td><td></td><td></td><td></td><td></td><td></td><td>0</td><td>0</td><td>C</td><td>0</td><td>5</td><td>5 1</td><td>0 5</td></th0<>	Marshall Upper Apartments H		0	0		C) 0						0	0	C	0	5	5 1	0 5
Marshall Upper Apartments M 0	Marshall Upper Apartments J		0	0		C) 0						0	0	C	0	6		2 6
Marshall Upper Apartments M 0	Marshall Upper Apartments K	6	6	12		C) 0						0	0	C	0	8	8 1	
Ocean View Terrace 0 0 0 0 0 0 0 0 0 3 3 6 0	Marshall Upper Apartments L		0	0		C) 0						0	0	C	0	5	5 1	0 5
Parking Lot P303 3 3 6 0	Marshall Upper Apartments M		0	0		C) 0						0	0	C	0	6	6 1	
Peterson Hall 14 14 24 0 0 2 2 6 10 60 0	Ocean View Terrace		0	0		C) 0						0	0	C	0	31	31 6	2 31
Sequoyah Hall 3 3 6 0 <	Parking Lot P303	3	3	6		C) 0						0	0	C	0		0	
Social Sciences Research Building 7 7 14 0 0 0 0 0 0 7 7 Solis Hall 16 16 32 0<	Peterson Hall	14	14	28		C) 0	2	2		6		10	60	C	0		0	0 24
Solis Hall 16 16 32 0 <	Sequoyah Hall	3	3	6		C) 0						0	0	C	0		0	0 3
Solis Hall 16 16 32 0 <	Social Sciences Research Building	7	7	14		C) 0						0	0	C	0		0	0 7
Thurgood Marshall College Administration Building 5 5 10 0	Solis Hall	16	16	32		C) 0						0	0	C	0	6	6	6 22
Thurgood Marshall Residence Hall N 0	Thurgood Marshall College Administration Building	5	5	10		C) 0						0	0	C	0		0	0 5
Thurgood Marshall Residence Hall P 0	Thurgood Marshall Residence Hall N		0	0		C) 0						0	0	C	0		0	
Thurgood Marshall Residence Hall P 0	Thurgood Marshall Residence Hall O		0	0		C) 0						0	0	C	0	7	7 1	4 7
Thurgood Marshall Residence Hall Q 0	Thurgood Marshall Residence Hall P		0	0		C) ()						0	0	C	0	15	15 3	0 15
Thurgood Marshall Residence Hall R 0 0 0 0 0 0 1 1 2 1 Thurgood Marshall Residence Hall S 0	Thurgood Marshall Residence Hall Q		0	0		C) 0						0	0	C	0			6 8
Thurgood Marshall Residence Hall S 0	Thurgood Marshall Residence Hall R		0	0		C) 0						0	0	C	0	1	1	
Thurgood Marshall Residence Hall T 0 0 0 0 0 0 0 1 1 2 1 Thurgood Marshall Residence Hall U 0	Thurgood Marshall Residence Hall S		0	0		C) 0						0	0	C	0		0	0 0
Thurgood Marshall Residence Hall U 0	Thurgood Marshall Residence Hall T		0	0		C) 0						0	0	C	0	1	1	
Thurgood Marshall Residence Hall V 0 0 0 0 0 0 0 2 2 4 2 Roosevelt College Africa Hall 13 13 26 0 0 0 0 0 0 0 0 13 Asante House East 12 12 24 0 0 0 0 0 0 0 0 0 13 Asante House Meeting Rooms 5 5 10 0 <th< td=""><td>Thurgood Marshall Residence Hall U</td><td></td><td>0</td><td>0</td><td></td><td>C</td><td>) 0</td><td></td><td></td><td></td><td></td><td></td><td>0</td><td>0</td><td>C</td><td>0</td><td>6</td><td>6 1</td><td>2 6</td></th<>	Thurgood Marshall Residence Hall U		0	0		C) 0						0	0	C	0	6	6 1	2 6
Africa Hall 13 13 26 0 0 0 0 0 0 13 Asante House East 12 12 24 0 0 0 0 0 0 0 12 Asante House Meeting Rooms 5 5 10 0	Thurgood Marshall Residence Hall V		0	0		C) 0						0	0	C	0			4 2
Asante House East 12 12 24 0 0 0 0 0 12 Asante House Meeting Rooms 5 5 10 0						Ro	osev	/elt C	ollege						•				
Asante House Meeting Rooms 5 5 10 0 0 0 0 0 0 0 0 0 15 Asante House West 15 15 30 0 0 0 0 0 0 0 0 15 Asia Hall 13 13 26 0 0 0 0 0 0 0 13 Cafe Ventanas 3 3 6 0	Africa Hall	13	13			C) ()						0	0	C	0		0	0 13
Asante House Meeting Rooms 5 5 10 0 0 0 0 0 0 0 0 0 15 Asante House West 15 15 30 0 0 0 0 0 0 0 0 15 Asia Hall 13 13 26 0 0 0 0 0 0 0 13 Cafe Ventanas 3 3 6 0	Asante House East	12		24		C) 0						0	0	C	0		0	0 12
Asante House West 15 15 30 0 0 0 0 0 0 15 Asia Hall 13 13 26 0 0 0 0 0 0 0 13 Cafe Ventanas 3 3 6 0	Asante House Meeting Rooms	5	5			C) 0						0	0	C	0		0	0 5
Asia Hall 13 13 26 0 0 0 0 0 13 Cafe Ventanas 3 3 6 0 0 0 0 0 0 0 3 3 Copley International Conference Center 0	Asante House West					C) 0						0	0	C	0		0	0 15
Cafe Ventanas 3 3 6 0 0 0 0 0 0 3 Copley International Conference Center 0 <t< td=""><td>Asia Hall</td><td></td><td></td><td></td><td></td><td>C</td><td>) 0</td><td></td><td></td><td></td><td></td><td></td><td>0</td><td>0</td><td>C</td><td>0</td><td></td><td>0</td><td>0 13</td></t<>	Asia Hall					C) 0						0	0	C	0		0	0 13
Copley International Conference Center 0	Cafe Ventanas					C) 0						0	0	C	0		0	
	Copley International Conference Center		0	0		C) 0						0	0	C	0		0	
	Cuzco House East	9	9	18		C	0 0						0	0	C	0		0	

Facility	Inv	erted	U	Wave			Wheel Slot			Grid	Bo	llard	То
	Capacity per Rack	Total Racks	Total Capacity	Capacity per Rack		Total Capacity	Capacity per Rack	Total Racks	Total Capacity	Capacity per Rack Total Racks Total Capacity	Capacity per Rack	Total Racks Total Capacity	Total Racks
	2			3 5 7 9 11			1 2 3 4 5 6 7 8 9 14 1			5 9 10 11 15 17 18	1 2		
Cuzco House West	17	17	34		0	0		0	0	0 0		-	0 17
Earth Hall	3	3	6		0	0		0	0	0 0		-	0 3
ERC Administration North	2	2	4		0	0		0	0	0 0		•	0 2
ERC Administration South	5	5	10		0	0		0	0	0 0	8		6 13
ERC Laundry East		0	0		0	0		0	0	0 0		•	0 0
ERC Laundry South	4	4	8		0	0		0	0	0 0		•	0 4
Europe Hall	13	13	26		0	0		0	0	0 0		•	0 13
Geneva Hall East		0	0		0	0		0	0	0 0		0	0 0
Geneva Hall West		0	0		0	0		0	0	0 0	8	8 1	6 8
Gildred Latin American Studies Building	3	3	6		0	0		0	0	0 0		0	0 3
Great Hall		0	0		0	0		0	0	0 0		0	0 0
Hopkins Parking Structure		0	0		0	0		0	0	0 0		0	0 0
Institute of the Americas Addition		0	0		0	0		0	0	0 0		0	0 0
Institute of the Americas Building		0	0		0	0		0	0	0 0		0	0 0
Kathmandu House East		0	0		0	0		0	0	0 0		0	0 0
Kathmandu House West		0	0		0	0		0	0	0 0	8	8 1	6 8
Latin America Hall	13	13	26		0	0		0	0	0 0		0	0 13
Mesa Verde Hall North	4	4	8		0	0		0	0	0 0		0	0 4
Mesa Verde Hall South	9	9	18		0	0		0	0	0 0	8	8 1	6 17
Middle East Hall	4	4	8		0	0		0	0	0 0			0 4
North America Hall		0	0		0	0		0	0	0 0			0 0
Oceania Hall		0	0		0	0		0	0	0 0		0	0 0
Pangea Parking Structure	12	12	24		0	0	1	1	8	0 0			0 13
Robinson Building 1 – Administration		0	0		0	0	· ·	0	0	0 0			0 0
Robinson Building 2 – Auditorium	6	6	12		0	0		0	0	0 0			0 6
Robinson Building 3 – Library	14	14	28		0	0	1	1	8	1 1 15			0 16
San Diego Supercomputer Center		0	0		0	0		0	0	0 0			0 0
San Diego Supercomputer East Expansion	7	7	14		0	0		0	0	0 0			0 7
San Diego Supercomputer Office Addition		0	0		0	0		0	0	0 0			0 0
Social Sciences Building	26	26	52		0	0		0	0	0 0			0 26
							Campus			• • •			
Information Center – North Point Entrance	T	0	0		0	0		0	0	0 0		0	0 0
North Campus Tennis Courts		0	0		0	0		0	0	0 0			0 0
Otterson Hall	27	27	54		0	0		0	0	0 0		-	0 27
Recreational and Intramural Athletic Complex	62	62	124		0	0		0	0	0 0			0 62
Recreational and Intramural Athletic Complex Annex	8	8	16		0	0		0	0	0 0			0 8
Ridgewalk at North Campus Recreation Area	15	15	30		0	0		0	0	0 0			0 15
Spanos Athletic Performance Center	5	5	10		0	0		0	0	0 0			0 5
Spanos Athletic Training Facility	Ŭ	0	0			10		0	0	0 0			0 2
epartee , and that my taolity		0	0	-	-			0	5	0 0		0	

Facility	Inv	erted	U		Wave		Wheel S	ilot		Grid		Bollard		То
. Londy				Ċ			<u> </u>				7			
	Rack		>	per Rack		>	Capacity per Rac		>	Capacity per Rack Fotal Racks			>	
		G	cit	e	ú	cit	er	ú	cit	er er		-	Cit.	G
	ă	Racks	Capacity	d /	Racks	Capacity	d /	Racks	Capacity	city per F Racks		e ÿ	Capacity	Š
	ity	Ra	Ca	j;	Ra	Ca	city	Ra	Ga	C sith		Ra 1	Ca	Ra
	Jac	a		bac	a		pac	a	a	alaal		al	a	a
	Capacity per	Total	Total	Capacity	Total	Total	Ca	Total	Total	Capacity pe Total Racks	Ē	Capacity per Total Racks	Total	Total Racks
	2	<u> </u>		357			1 2 3 4 5 6 7 8 9		<u> </u>	5 9 10 11 15 17 18	1	2	-	<u> </u>
The Village at Torrey Pines East #1 (2)	18	18	36	331		0 0	123430703	0	0		0	0	0	18
The Village at Torrey Pines East #2	2	2	4			0 0		0	0		0	0	0	2
The Village at Torrey Pines East #3	18	18	36			0 0		0	0	0	0	0	0	18
The Village at Torrey Pines East #4 (2)	18	18	36			0 0		0	0		0	0	0	18
The Village at Torrey Pines East #5	10	0	0			0 0		0	0		0	0	0	0
The Village at Torrey Pines East #6		0	0			0 0		0	0	0	0	0	0	0
The Village at Torrey Pines East #7	4	4	8			0 0		0	0		0	0	0	4
The Village at Torrey Pines West #1 (2)	18	18	36			0 0		0	0		0	0	0	18
The Village at Torrey Pines West #2	16	16	32			0 0		0	0		0	0	0	16
The Village at Torrey Pines West #3 (2)	31	31	62			0 0		0	0		0	0	0	31
The Village at Torrey Pines West #4	6	6	12			0 0		0	0		0	0	0	6
The Village at Torrey Pines West #5	15	15	30			0 0		0	0	-	0	0	0	15
The Village at Torrey Pines West #6	20	20	40			0 0		0	0	0	0	0	0	20
The Village at Torrey Pines West #7 (1)	6	6	12			0 0		0	0	0	0	0	0	6
The Village at Torrey Pines West #8	19	19	38			0 0		0	0	0	0	0	0	19
Wells Fargo Hall	14	14	28			0 0		0	0	0	0	0	0	14
				N	orth Tor	ey P	nes and Glider Port			-				
Sanford Consortium for Regenerative Medicine	5	5	10			0 0	2	2	12	2 0	0	0	0	7
10350 North Torrey Pines Road		0	0			0 0		0	0) 1 1 2 2	7	0	0	2
3333 North Torrey Pines Court		0	0			0 0		0	0) 1 1 1	7	0	0	1
3344 North Torrey Pines Court		0	0			0 0		0	0	0	0	0	0	0
3366 North Torrey Pines Court		0	0			0 0		0	0	, v	0	0	0	0
3377 North Torrey Pines Court		0	0			0 0		0	0	, and the second s	0	0	0	0
Torrey Pines Center North	4	4	8			0 0		0	0		0	0	0	4
Torrey Pines Center South	7	7	14			0 0	1	1	8	3 1 1 2 1	4	0	0	10
							en College				~			
Atkinson Hall	22	22	44			0 0 0 0		0	0		0	0	0	22
Bates Hall	34	34	68	4 4				0	0		0	0	0	34
Black Apartments Brennan Apartments		0	0	1 4 1 4		7 51 7 51		0	0	-	0	0	0	7
Brown Hall	13	13	26	14		0 0		0	0		0	0	0	13
Canyon Vista Administrative and Dining Facility (2)	35	35	70			0 0		0	0		0	5 5	10	40
Center for Magnetic Recording Research	51	51	102			0 0	1	1	5		0	0	0	52
Computer Science and Engineering Building	14	14	28			0 0	1	0	0		0	0	0	14
Computer Science and Engineering Expansion	14	0	0			0 0		0	0		0	0	0	0
Douglas Apartments		0	0	14		7 51		0	0	0	0	20 20	40	
Engineering Building Unit II	21	21	42			0 0		0	0		0	0	0	21
Frankfurter Hall	6	6	12			0 0		0			0	0	õ	6
Goldberg Apartments	6	6	12	14		7 51		0	0		0	0	Õ	13
Harlan Hall	20	20	40			0 0		0	0		0	19 19	38	39
Irwin Mark and Joan Klein Jacobs Engineering Hall	30	30	60			0 0		0	0		0	0	0	30
Literature Building	35	35	70			0 0		0	0		0	0	0	35
Powell Structural Systems Laboratory	18	18	36			0 0		0	0		0	0	0	18
Powell-Focht Bioengineering Hall	23	23	46			0 0	1 1	2	14		0	0	0	25
Stewart Hall	10	10	20			0 0		0			0	0	0	
·										-	-			

Facility	Inverted U	Wave	Wheel Slot	Grid	Bollard To
	Rack .y	per Rack ks acity	Rack	Rack	Rack
	L #	city per F Racks Capacity	- i i	L 2	- <u>-</u>
	Capacity per Total Racks Total Capacit	city per Racks Capaci	Capacity per Total Racks Total Capacit	Capacity per Total Racks Total Capacit	Capacity pe Total Racks Total Capaci Total Racks
	city Ca		Ca Ra	Ca Ra	Capacity Fotal Rac Fotal Cap
	Capac Total Total	Capa Total Total	Capa Total Total	Capa Total Total	Capa Total Total Total
	1 1 Co		T C Č	ů ç ç	μ μ μ μ μ μ μ μ
	2	3 5 7 9 11	1 2 3 4 5 6 7 8 9 14 15	5 9 10 11 15 17 18	1 2
University Center 611	0 0		0 0	0 0	0 0
Warren Lecture Hall	27 27 54			0 0	0 0 27
Warren Mall	0 0			0 0	0 0 0
Warren Shuttle Stop and Student Activity Center	0 0			0 0	8 8 16 8
		-	ervices Complex		
Campus Services Complex – Building A	0 0		1 1 3	0 0	0 0 1 0 0 2
Campus Services Complex – Building B Campus Services Complex – Building C					
Campus Services Complex – Building C Campus Services Complex – Building D	4 4 8			0 0 0	0 0 4
Campus Services Complex – Building D			0 0	0 0	
Campus Services Complex – Building H	0 0			0 0	0 0 0
Campus Services Complex Theer Services Building	0 0			0 0	0 0 0
Electric Shop	0 0			0 0	0 0 0
Environmental Management Facility	0 0			0 0	0 0 2
Landscape Services Trailer	0 0			0 0	0 0 0
Transit Operations Trailer	0 0			0 0	0 0 0
		Sixt	n College		•
789 Sixth College	0 0	0 0	0 0	0 0	0 0 0
Canyonview Aquatic and Climbing Wall Facility	7 7 14	2 4 6 54	0 0	0 0	0 0 13
Canyonview Recreation and Athletics Administration	0 0	0 0	0 0	0 0	0 0 0
Foodworx	3 3 6	0 0		0 0	27 27 54 30
Gilman Parking Structure	41 41 82		-	0 0	0 0 47
High Bay Physics Laboratory	0 0			0 0	0 0
Matthews Apartments A	9 9 18		0 0	0 0	4 4 8 13
Matthews Apartments B	10 10 20			0 0	0 0 10
Matthews Apartments C	10 10 20			0 0	0 0 10
Matthews Apartments D	6 6 12			0 0	0 0 6
Matthews Apartments E	6 6 12		•	0 0	0 0 6
Matthews Maintenance and Lounge	13 13 26		0 0	0 0	0 0 13
Outback Adventures	1 1 2		1 1 8	0 0	0 0 2
Pepper Canyon Hall	24 24 48 0 0		0 0 0 0 0	0 0	0 0 24 0 0
Sixth College Apartments 100 Sixth College Apartments 200	0 0			0 0 0	7 7 14 7
Sixth College Apartments 200				0 0	7 7 14 7
Sixth College Apartments 300	1 1 2	0 0		0 0	10 10 20 11
Sixth College Apartments 500	4 4 8			0 0	0 0 5
Sixth College Apartments 600					1 1 2 1
onar oologo Aparthonio ooo	0 0	0 0	0 0	5 0	


Facility	Inv	erted	U		Wave		Wheel Slot	Grid	Bollard		То
	Rack		У	per Rack		y	Capacity per Rack Fotal Racks	Capacity per Rach Cotal Racks Fotal Racks	Capacity per Rack Total Racks	y	
	Capacity per	S	Capacity	per	S	Capacity	city per F Racks	city per F Racks Capacity	per Ks	Capacity	S
	ty p	Racks	ap	ity	Racks	ap	Capacity pe Total Racks	city pel Racks Capaci	icity pei Racks	ap	Total Racks
	aci	L R	al C	aci			aci al R		aci al R	al C	al R
	Cap	Total	Total	Capacity	Total	Total	Capa Total Total	Capa Total Total	Capa	Total	ota
	2	<u> </u>	-	357			1 2 3 4 5 6 7 8 9 14 15	5 9 10 11 15 17 18		-	-
Sixth College Apartments 700	3	3	6		0	0	0			0	3
Sixth College Apartments 800		0	0		0			0 0		14	7
Sixth College Apartments 900	5	5	10		0		0	0 0		0	5
Sixth College Apartments 1000	-	0	0		0			0 0		42	21
Sixth College Apartments 1100		0	0		0		0	0 0		26	13
Sixth College Apartments 1200		0	0		0	0	0	0 0		14	7
Sixth College Apartments 1300		0	0		0			0 0		0	0
Sixth College Apartments 1400		0	0		0	-		0 0		14	7
Sixth College Apartments 1500		0	0		0			0 0		16	8
Sixth College Apartments 1600		0	0		0	0	0	0 0	7 7	14	7
Sixth College Apartments 1700		0	0		0	0	0	0 0	66	12	6
Sixth College Apartments 1800		0	0		0	0	0	0 0	88	16	
Sixth College Apartments Lodge		0	0		0	0	0	0 0	4 4	8	4
Sixth College Assistant Dean Residence		0	0		0	0	0	0 0	0	0	0
Sixth College Dean's Residence		0	0		0	0	0	0 0	0	0	0
Sixth College North Laundry		0	0		0	0	0	0 0	10 10	20	10
Sixth College Residence Hall 703	12	12	24		0	0	0	0 0		0	12
Sixth College Residence Hall 704	12	12	24		0	0	0	0 0	88	16	20
Sixth College Residence Hall 705	12	12	24		0	0	0	0 0	55	10	17
Sixth College Residence Hall 706	12	12	24		0	0	0	0 0	66	12	18
Sixth College Residence Hall 707	12	12	24		0	0	0	0 0	0	0	12
Sixth College Residence Hall 708	12	12	24		0	0	0	0 0	0	0	12
Sixth College Residence Hall 709	12	12	24		0	0	0	0 0	0	0	12
Sixth College Residence Hall 710	12	12	24		0	0	0	0 0	0	0	12
Sixth College South Laundry		0	0		0	0	0	0 0	3 3	6	3
Sixth College Student Services		0	0		0	0	0	0 0	0	0	0
Structural and Materials Engineering Building	21	21	42		0	0	0	0 0	0	0	21
Visual Arts Facility – Building 1		0	0		0	0	0	0 0	0	0	0
Visual Arts Facility – Building 2		0	0		0	0	0	0 0	0	0	0
Visual Arts Facility – Building 3		0	0		0	0	0	0 0	0	0	0
Visual Arts Facility – Building 4		0	0		0	0	1 1	в 0 0	0	0	1
Visual Arts Facility – Building 5		0	0		0	0	1 1	7 0 0	0	0	1
Visual Arts Facility – Building 6		0	0		0	0	0	0 0	0	0	0
					Sch	lool	of Medicine				
Biomedical Research Facility II	18	18	36		0		•	0 0		0	18
Biomedical Sciences Building	22	22	44		0	0	0	0 0	0	0	22
Biomedical Sciences Building Addition		0	0		0	0	0	0 0	0	0	0
Cellular and Molecular Medicine East	4	4	8		0	0	0	0 0	0	0	4
	4 10	4 10	8 20		0 0		0 1 1 2 1			0 0	4 12

Facility		vertec	U		Wave			Wheel Slot	_		Grid	_	Bollard	l I	
	Capacity per Rack	Total Racks	Total Capacity	Capacity per Rack		I otal Kacks Total Capacity		Capacity per Rach	Total Racks	Total Capacity	Capacity per Rach Total Racks	Capacity per Rack		Total Capacity	Total Dacke
	2			3 5 7	9 11			1 2 3 4 5 6 7 8 9 14	15		5 9 10 11 15 17 18	1	2		
Clinical Research Facility		0				•	0		C		0	0	0)
George Palade Laboratories for Cellular and Molecular Medicine	4	4	8			-	0		C		0	0	0		
Gilman Transit Center South	14	14	28			-	0		C	-	0	0	0)
Guava		0	0			-	0		C	-	0	0	0)
Guava Extension		0	0			-	0		C	-	0	0	0)
Holly		0	0			•	0		C	-	0	0	0)
Holly Addition		0	0			•	0		C	-	0	0	0	-)
lvy		0	0			•	0		C	-	0	0	0)
Jacaranda	1	1	2			0	0		C	0	0	0	0	0)
Kalmia		0	0			•	0		C		0	0	0)
Laurel		0	0			•	0		C	-	0	0	0)
Laurel Extension		0	0			•	0		C		0	0	0		1
Leichtag Family Foundation Biomedical Research Building	8	8	16			•	0		C	-	0	0	0		
Magnolia		0	0			•	0		C	-	0	0	0		·
Medical Education and Telemedicine	34	34	68			•	0		C	-	0	0	0		
Medical Teaching Facility	36	36	72			•	0		C	-	0	0	0		·
Parking Lot P610	4	4	8			•	0		C	-	0	0	0		
Rita Atkinson Residences	29	29	58			•	0		C	-	0	0	0		· ·
School of Medicine Building 1		0	0			•	0		C	-	0	0	0)
School of Medicine Building 2	4	4	8			-	0		C	-	0	0	0		·
School of Medicine Building 3		0	0			•	0		C	-	0	0	0)
School of Medicine Building 4		0	0			•	0		C	-	0	0	0	-	·
Skaggs Pharmaceutical Sciences Building	10	10	20			•	0		C	-	0	0	0	-	-
Stein Clinical Research Building *	4	4	8		4		6		C	-	0	0	0		·
W. M. Keck Building		0	0			_	0		C	0	0	0	0	0)
	-			1				ity Center							
Career Services Center	4.10	0					0	1	1	-	0	0	0		-
Center Hall		112				-	0	1	1		0	0	0		· ·
Conrad Prebys Music Center	64	64				-	0		C	-	0	0	0		
Geisel Library	72	72	144			•	0		C		0	0	0		
Gilman Transit Center North	8	8	16			-	0		C	-	0	0	0		·
International Center	-	0	0			•	0		C		0	0	0		
Shuttle Stop at Gilman Drive and Mandeville Lane	7	7	14			•	0		C	-	0	0	0		·
Powell Structural Components Laboratory	00	0	0			•	0		C		0	0	0		
Price Center East Expansion	23	23	46			•	0		C	-	0	0	0		· ·
Price Center South Expansion		0	0			-	0		C	-	0	0	0		
Price Center West	38	38	76			-	0		C	-	0	0	0		· ·
Science and Engineering Research Facility	24	24	48			-	0		C		0	0	0		
Student Health and Wellness Center	1	0	0	1		0	0	2	2	18	0	0	0	0)


Facility	Inverted U	Wave	Wheel Slot	Grid	Bollard To
	Capacity per Rack Total Racks Total Capacity	Capacity per Rach Total Racks Total Capacity	Capacity per Rack Total Racks Total Capacity	Capacity per Rack Total Racks Total Capacity	Capacity per Rack Total Racks Total Capacity Total Racks
	2	3 5 7 9 11	1 2 3 4 5 6 7 8 9 14 15	5 9 10 11 15 17 18	1 2
Student Health and Wellness Expansion	0 0	0 0	0 0	• •	0 0 0
Student Services Center	34 34 68	0 0	0 0		0 0 34
University Center 104	0 0	0 0	о о	5 5	0 0
University Center 105	0 0	0 0		• • •	0 0
University Center 106	0 0	0 0			0 0
University Center 107	0 0	0 0			0 0 0
University Center 108	0 0	0 0			0 0
University Center 109	0 0	0 0			0 0 0
University Center 110	0 0	0 0	0 0	0 0	0 0 0
University Center 111	27 27 54	0 0	0 0	0 0	0 0 27
University Center 112	0 0	0 0	0 0	0 0	0 0
University Center 201	14 14 28	0 0	0 0	0 0	0 0 14
University Center 202	5 5 10	0 0	0 0	0 0	0 0 5
University Center 214	0 0	0 0	0 0	0 0	0 0 0
University Center 215	0 0	0 0	0 0	0 0	0 0
University Center 301	4 4 8	0 0	0 0	0 0	0 0 4
University Center 301A	0 0	0 0	0 0	0 0	0 0 0
University Center 302	0 0	0 0	0 0	0 0	0 0
University Center 303	0 0	0 0	0 0	0 0	0 0 0
University Center 400	9 9 18	0 0	0 0	0 0	0 0 9
University Center 401	0 0	0 0	0 0	0 0	0 0 0
University Center 409	0 0	0 0	0 0	0 0	0 0
University Center 965	2 2 4	0 0	0 0	0 0	0 0 2
		East Cam	pus Academic		
East Campus Utilities Plant	0 0	0 0	0 0	0 0	0 0 0
East Campus Transportation Trailer	54 54 108	0 0	0 0	0 0	0 0 54
Triton Clubhouse	0 0	0 0	0 0		0 0
Triton Stadium	8 8 16	0 0	1 1 15	0 0	0 0 9
		Healt	h Sciences		
Altman Clinical Translational Research Institute	24 24 48	0 0	0 0	0 0	0 0 24
Anne Ratner Children's Eye Center	5 5 10	0 0	0 0	0 0	0 0 5
Anne Ratner Children's Eye Center Expansion	0 0	0 0	0 0		0 0
Athena Parking Structure	0 0	0 0	0 0	0 0	9 9 18 9
Campus Point Parking Structure East	4 4 8	0 0	0 0		0 0 4
Campus Point Parking Structure West	6 6 12	0 0	0 0	0 0	0 0 6
Center for Translational Imaging and Precision Medicine	0 0	0 0	0 0	0 0	0 0 0
East Campus Office Building	10 10 20	0 0			0 0 10
Hamilton Glaucoma and Joan and Irwin Jacobs Retina Center	0 0	0 0	0 0		0 0 0
Jacobs Medical Center - Bed Tower	32 32 64	0 0	0 0		0 0 32
Medical Center Central Plant	4 4 8	0 0	0 0		0 0 4
Medical Center Modular 1	0 0	0 0			0 0 0
				, , , , , , , , , , , , , , , , , , ,	


Facility	Inv	verteo	U		W	ave			Wheel	Slot			Grid	E	Bollard		То
	Capacity per Rack	Total Racks	Total Capacity	Capacity per Rack		Total Racks	Total Capacity		Capacity per Rack		Total Racks	Total Capacity	Capacity per Rack Total Racks Total Capacity	Capacity per Rack	Total Racks	Total Dacks	I OTAI RACKS
	2			35	79			1 2 3 4 5	678	9 14 1			5 9 10 11 15 17 18	1	2		
Medical Center Modular 2		0				0					0		0		0	0	0
Perlman Ambulatory Care Unit *		0				0					0	0)	0	0	0
Radiation Oncology PET/CT Center		0	0			0					0	0	0)	0	0	0
Rebecca and John Moores UCSD Cancer Center	21	21	42			0	0				0	0	0)	0	0	21
Shiley Eye Center		0	0	1		1	5				0	0	0)	0	0	1
Shiley Eye Expansion		0	0			0	0				0	0	0)	0	0	0
Sulpizio Family Cardiovascular Center		0	0			0	0				0	0	0) 1	0 10	20	10
Thornton Hospital	7	7	14			0			1		1	8	0)	0	0	8
						Medio	al C	enter Hillcre	est								
125 Dickinson Street		0	0			0	0				0	0	0)	0	0	0
135 Dickinson Street		0	0			0	0				0	0	0)	0	0	0
136 Dickinson Street		0	0			0	0				0	0	0)	0	0	0
150 Dickinson Street		0	0		1	1	9				0	0	0)	0	0	1
304 Arbor Drive		0	0			0	0				0	0	0)	0	0	0
305 Arbor Drive		0	0			0	0				0	0	0)	0	0	0
306 Arbor Drive		0	0			0	0				0	0	0)	0	0	0
326 Dickinson Street		0	0		1	1	9	1			1	2	0)	0	0	2
330 East Lewis Street		0	0			0	0				0	0	1 1 1	1	0	0	1
4185 Front Street		0	0			0	0				0	0	0)	0	0	0
4235 Front Street		0	0			0	0				0	0	0	D	0	0	0
Arbor Drive Parking Structure	25	25	50			0	0		1		1	7	0)	0	0	26
Bachman Place Parking Structure		0	0			0	0				0	0	0)	0	0	0
Bannister Family House		0	0			0	0				0	0	0)	0	0	0
Bunker		0	0			0					0)	0	0	0
Camelot		0	0			0					0	0)	0	0	0
Clinical Teaching Facility		0	0			0	0				0	0	0	26	26		26
Computer Tomography Modular Building		0	0			0	0				0	0	0)	0	0	0
Crest Chateau		0	0			0					0			0	0	0	0
Crest Trailer		0	0			0	0				0	0	0)	0	0	0
Inpatient Tower		0	0			0					0			0	0	0	0
Mail Services		0	0			0	0				0	0	0)	0	0	0
Medical Center Central Plant		0	0			0					0			0	0	0	0
Medical Center Hillcrest Administrative Trailer		0	0			0					0		-)	0	0	0
Medical Library		0	0			0					0			5	0	0	0
Medical Offices North		0	0			0					0		-)	0	0	0
Medical Offices South		0	-			0					0)	0	0	0
MRI Research Building		0	-			0					0		-)	0	0	0
Multipurpose Facility	3	3				0					0			5	0	0	3
North Annex Replacement Facility		0				0		1	3		4	28)	0	0	4
torar ramox replacement radinty		0	0			0	0		0			20	V	1	0	U	-


Facility	Inv	ertec	IU		Wave			Wheel Slot			Grid			Bo	ollard		То
	Capacity per Rack	Total Racks	Total Capacity	Capacity per Rack	-	I UIAI NACAS	Total Capacity	Capacity per Rack Total Racks		Total Capacity	Capacity per Rack	Total Racks	Total Capacity	Capacity per Rack	Total Racks	Total Capacity	Total Racks
	2			3 5 7	9 11			1 2 3 4 5 6 7 8 9 14 15			5 9 10 11 15 17 18			1 2			
Outpatient Psychiatry	4	4	8			0	0	(0	0		0	0		0	0	4
Performance Improvement		0	0			0	0	(0	0		0	0		0	0	0
Robert N. Berk Magnetic Resonance Institute		0	0			0	0	(0	0		0	0		0	0	0
Security Building		0	0			0	0	(0	0		0	0		0	0	0
South Wing		0	0			0	0	(0	0		0	0		0	0	0
Surgery Research Laboratory		0	0			0	0	(0	0		0	0		0	0	0
Theodore Gildred Facility		0	0			0	0	2 2	2	16		0	0		0	0	2
Tower Link		0	0			0	0	(0	0		0	0		0	0	0
West Wing	16	16	32			0	0	(0	0		0	0	16	16	16	32





tal **Lotal Capacity Total Capacity Solution Capacity Capac**











University of California, San Diego Bicycle Parking Survey, Fall 2016 Key to Locations, Areas, Neighborhoods, and Facilities

	Location	Area	Neighborhood	Facility
University of California, San Diego	La Jolla Campus	Scripps Institution of Oceanography	SIO South	Center for Coastal Studies
-				Eckart Building
				Hubbs Hall
				Kaplan Lab
				Marine Ecosystem Sensing, Observation and Modeling
				Marine Sciences Development Center – Building A
				Marine Sciences Development Center – Building B
				Marine Sciences Development Center – Building C
				Marine Sciences Development Center – Building D
				New Scripps
				Old Director's House
				Old Scripps
				Ritter Hall
				Robert Paine Scripps Forum – Auditorium
				Robert Paine Scripps Seaside Forum Meeting Rooms
				Robert Paine Scripps Seaside Forum Service Building
				Roger Revelle Student Center
				Scholander Hall
				Scripps Director's Office
				Scripps Pier Laboratory
				Sumner Auditorium
				Sverdrup Hall
				Thomas Wayland Vaughan Hall
			SIO West	IGPP – Munk Laboratory
				IGPP 1000 – Revelle Laboratory
				IGPP 2000 – Revelle Laboratory
				IGPP 3000 – Revelle Laboratory IGPP 4000 – Revelle Laboratory
				Isaacs Hall
				Martin Johnson House
				T-25 Cottage
				T-30 Cottage
				T-31 Cottage
			SIO Hillside	Deep Sea Drilling Building C
				Deep Sea Drilling East
				Deep Sea Drilling West
				Fred N. Spiess Hall
				Keck Oceanographic and Atmospheric Research – 1
				Keck Oceanographic and Atmospheric Research – 2
				Keck Oceanographic and Atmospheric Research – 3
				Nierenberg Hall
				Ocean Drilling Program Core Building
			Aquarium	Birch Aquarium at Scripps
				Corallina
				Eelgrass
				Kelp
				Limu
				Nori
				Rockweed
	1	West Campus	Theatre District	James' Place

Location	Area	Neighborhood	Facility
			Joan and Irwin Jacobs Center for La Jolla Playhouse
			Mandell Weiss Forum
			Mandell Weiss Theatre
			Mandell Weiss Theatre Shop
			Molli and Arthur Wagner Dance Building
		Revelle College	Argo Hall
		iterene conego	Atlantis Hall
			Beagle Hall
			Blake Hall
			Bonner Hall
			Central Utilities Plant
			Challenger Hall
			Charles David Keeling Apartments 1
			Charles David Keeling Apartments 2
			Charles David Keeling Apartments 3
			Che Cafe
		1	Discovery Hall
			Galathea Hall
			Galbraith Hall
			Housing, Dining and Hospitality Services
			Mayer Hall
			Mayer Hall Addition
			Meteor Hall
			Natural Sciences Building
			Pacific Hall
			Revelle College Provost Office
			64 Degrees
			Urey Hall
			Urey Hall Office Addition
			York Hall
		Muir College	Applied Physics and Mathematics
		Mull College	
			Biology Building
			Faculty Club Expansion
			Humanities and Social Sciences
			Ida and Cecil Green Faculty Club
			Main Gymnasium
			Mandeville Center
			Mandler Hall
			McGill Hall
			Muir Basketball and Tennis Courts
			Natatorium
			Porter's Pub and Stage
			Recreation Gymnasium
			Stewart Commons
			Stewart Commons Annex
		1	Student Center A – Building A
			Student Center A – Building C
			Student Center A – Building EN
		1	Student Center A – Building EN
			Student Center A – Building F
			Student Center A – Building G
			Student Center A – Building H
		1	Student Center B
			Tamarack Apartments East

	Location	Area	Neighborhood	Facility
				Tamarack Apartments West
				Tenaya Hall
				Tioga Hall
				Tuolumne Apartments – S House East
				Tuolumne Apartments – S House Laundry
				Tuolumne Apartments – S House North
				Tuolumne Apartments – S House South
				Tuolumne Apartments – S House West
				Tuolumne Apartments – T House East
				Tuolumne Apartments – T House North
				Tuolumne Apartments – T House South
				Tuolumne Apartments – T House West
			Marshall College	101 Marshall College
				102 Marshall College
				103 Marshall College
	1			103A Marshall College
	1			Cognitive Science Building
	1			Communication Building
	1			Economics Building
	1			Eucalyptus Point
				Extended Studies and Public Programs – Building A
				Extended Studies and Public Programs – Building B
				Extended Studies and Public Programs – Building C
				Extended Studies and Public Programs – Building C Addition
				Extended Studies and Public Programs – Building D
				Extended Studies and Public Programs – Building E
				Extended Studies and Public Programs – Building F
				Extended Studies and Public Programs – Building G Replacement
				Extended Studies and Public Programs – Building H
				Extended Studies and Public Programs – Building J
				Extended Studies and Public Programs – Building K
				Extended Studies and Public Programs – Building L (Restrooms)
				Extended Studies and Public Programs – Building M
				Extended Studies and Public Programs – Building N
				Extended Studies and Public Programs – Building O – East
	1			Extended Studies and Public Programs – Building O – West
	1			Extended Studies and Public Programs – Building P
	1			Extended Studies and Public Programs – Building X
	1			Extended Studies and Public Programs – Building Y
				Extended Studies and Public Programs – Building Z
				Fireside Lounge
				Goody's Place
				Marshall College Dean's Residence (East)
	1			Marshall Lower Apartments A
	1			Marshall Lower Apartments B
	1			Marshall Lower Apartments C
	1			Marshall Lower Apartments D
	1			Marshall Lower Apartments E
	1			Marshall Lower Apartments F
	1			Marshall Upper Apartments G
	1			Marshall Upper Apartments H
	1			Marshall Upper Apartments J
	1			Marshall Upper Apartments K
	1			Marshall Upper Apartments L
1	1	1		

Location	Area	Neighborhood	Facility
			Marshall Upper Apartments M
			Ocean View Terrace
			Parking Lot P303
			Peterson Hall
			Sequoyah Hall
			Social Sciences Research Building
			Solis Hall
			Thurgood Marshall College Administration Building
			Thurgood Marshall Residence Hall N
			Thurgood Marshall Residence Hall O
			Thurgood Marshall Residence Hall P
			Thurgood Marshall Residence Hall Q
			Thurgood Marshall Residence Hall R
			Thurgood Marshall Residence Hall S
			Thurgood Marshall Residence Hall T
			Thurgood Marshall Residence Hall U
			Thurgood Marshall Residence Hall V
		Boopovolt Collago	Africa Hall
		Roosevelt College	
			Asante House East
			Asante House Meeting Rooms
			Asante House West
			Asia Hall
			Cafe Ventanas
			Copley International Conference Center
			Cuzco House East
			Cuzco House West
			Earth Hall
			ERC Administration North
			ERC Administration South
			ERC Laundry East
			ERC Laundry South
			Europe Hall
			Geneva Hall East
			Geneva Hall West
			Gildred Latin American Studies Building
			Great Hall
			Hopkins Parking Structure
			Institute of the Americas Addition
			Institute of the Americas Building
			Kathmandu House East
			Kathmandu House West
			Latin America Hall
			Mesa Verde Hall North
			Mesa Verde Hall South
			Middle East Hall
			North America Hall
			Oceania Hall
			Pangea Parking Structure
			Robinson Building 1 – Administration
			Robinson Building 2 – Auditorium
			Robinson Building 3 – Library
			San Diego Supercomputer Center
			San Diego Supercomputer East Expansion
			San Diego Supercomputer Office Addition

Location	Area	Neighborhood	Facility
			Social Sciences Building
		North Campus	Information Center – North Point Entrance
			North Campus Tennis Courts
			Otterson Hall
			Recreational and Intramural Athletic Complex
			Recreational and Intramural Athletic Complex Annex
			Ridgewalk at North Campus Recreation Area
			Spanos Athletic Performance Center
			Spanos Athletic Training Facility
			The Village at Torrey Pines East #1
			The Village at Torrey Pines East #2
			The Village at Torrey Pines East #3
			The Village at Torrey Pines East #4
			The Village at Torrey Pines East #5
			The Village at Torrey Pines East #6
			The Village at Torrey Pines East #7
			The Village at Torrey Pines West #1
			The Village at Torrey Pines West #2
			The Village at Torrey Pines West #3
			The Village at Torrey Pines West #4
			The Village at Torrey Pines West #5
			The Village at Torrey Pines West #6
			The Village at Torrey Pines West #7
			The Village at Torrey Pines West #8
			Wells Fargo Hall
		North Torrey Pines and	Sanford Consortium for Regenerative Medicine
		Glider Port	10350 North Torrey Pines Road
			3333 North Torrey Pines Court
			3344 North Torrey Pines Court
			3366 North Torrey Pines Court
			3377 North Torrey Pines Court
			Torrey Pines Center North
			Torrey Pines Center South
		Warren College	Atkinson Hall
			Bates Hall
			Black Apartments
			Brennan Apartments
			Brown Hall
			Canyon Vista Administrative and Dining Facility
			Center for Magnetic Recording Research
			Computer Science and Engineering Building
			Computer Science and Engineering Expansion
			Douglas Apartments
			Engineering Building Unit II
			Frankfurter Hall
			Goldberg Apartments
			Harlan Hall
			Irwin Mark and Joan Klein Jacobs Engineering Hall
			Literature Building
			Powell Structural Systems Laboratory
			Powell-Focht Bioengineering Hall
			Stewart Hall
			University Center 611
			Warren Lecture Hall

	Location	Area	Neighborhood	Facility
				Warren Mall
				Warren Shuttle Stop and Student Activity Center
			Campus Services Complex	Campus Services Complex – Building A
				Campus Services Complex – Building B
				Campus Services Complex – Building C
				Campus Services Complex – Building D
				Campus Services Complex – Building H
				Campus Services Complex Fleet Services Building
				Campus Services Complex Shops
				Electric Shop
				Environmental Management Facility
				Landscape Services Trailer
				Transit Operations Trailer
			Sixth College	789 Sixth College
			entit eenege	Canyonview Aquatic and Climbing Wall Facility
				Canyonview Recreation and Athletics Administration
				Foodworx
				Gilman Parking Structure
				High Bay Physics Laboratory
				Matthews Apartments A
				Matthews Apartments B
				Matthews Apartments C
				Matthews Apartments D
				Matthews Apartments E
				Matthews Maintenance and Lounge
				Outback Adventures
				Pepper Canyon Hall
				Sixth College Apartments 100
				Sixth College Apartments 200
				Sixth College Apartments 300
				Sixth College Apartments 400
				Sixth College Apartments 500
				Sixth College Apartments 600
				Sixth College Apartments 700
				Sixth College Apartments 800
				Sixth College Apartments 900
				Sixth College Apartments 1000
				Sixth College Apartments 1100
				Sixth College Apartments 1200
				Sixth College Apartments 1300
				Sixth College Apartments 1400
				Sixth College Apartments 1500
				Sixth College Apartments 1600
				Sixth College Apartments 1700
				Sixth College Apartments 1800
				Sixth College Apartments Lodge
				Sixth College Assistant Dean Residence
				Sixth College Dean's Residence
				Sixth College North Laundry
				Sixth College Residence Hall 703
				Sixth College Residence Hall 704
				Sixth College Residence Hall 705
				Sixth College Residence Hall 706
1				Sixth College Residence Hall 707
1	I	I	I	

Location	Area	Neighborhood	Facility
			Sixth College Residence Hall 708
			Sixth College Residence Hall 709
			Sixth College Residence Hall 710
			Sixth College South Laundry
			Sixth College Student Services
			Structural and Materials Engineering Building
			Visual Arts Facility – Building 1
			Visual Arts Facility – Building 2
			Visual Arts Facility – Building 3
			Visual Arts Facility – Building 4
			Visual Arts Facility – Building 5
			Visual Arts Facility – Building 6
		School of Medicine	Biomedical Research Facility II
		School of Medicine	
1			Biomedical Sciences Building
1			Biomedical Sciences Building Addition
1			Cellular and Molecular Medicine East
1			Center for Neural Circuits and Behavior
1			Central Research Services
1			Clinical Research Facility
1			George Palade Laboratories for Cellular and Molecular Medicine
1			Gilman Transit Center South
			Guava
			Guava Extension
			Holly
			Holly Addition
			lvy
			Jacaranda
			Kalmia
			Laurel
			Laurel Extension
			Leichtag Family Foundation Biomedical Research Building
			Magnolia Madical Education and Talamadician
			Medical Education and Telemedicine
			Medical Teaching Facility
			Parking Lot P610
1			Rita Atkinson Residences
1			School of Medicine Building 1
1			School of Medicine Building 2
1			School of Medicine Building 3
1			School of Medicine Building 4
1			Skaggs Pharmaceutical Sciences Building
1			Stein Clinical Research Building
1			W. M. Keck Building
1		University Center	Career Services Center
1			Center Hall
1			Conrad Prebys Music Center
1			Geisel Library
1			Gilman Transit Center North
1			
1			International Center
1			Shuttle Stop at Gilman Drive and Mandeville Lane
1			Powell Structural Components Laboratory
1			Price Center East Expansion
1			Price Center South Expansion
1		1	Price Center West

	Location	Area	Neighborhood	Facility
				Science and Engineering Research Facility
				Student Health and Wellness Center
				Student Health and Wellness Expansion
				Student Services Center
				University Center 104
				University Center 105
				University Center 106
				University Center 107
				University Center 108
				University Center 109
				University Center 110
				University Center 111
				University Center 112
				University Center 201
				University Center 202
				University Center 214
				University Center 215
	1			University Center 301
	1			University Center 301A
				University Center 302
				University Center 303
				University Center 400
				University Center 401
				University Center 409
				University Center 965
		East Campus	East Campus Academic	East Campus Transportation Trailer
			Last Campus Academic	East Campus Utilities Plant
				Triton Stadium
				Triton Clubhouse
0			Health Sciences	Altman Clinical Translational Research Institute
, ,				Anne Ratner Children's Eye Center
				Anne Ratner Children's Eye Center Expansion
				Athena Parking Structure
				Campus Point Parking Structure East
				Campus Point Parking Structure West
				Center for Translational Imaging and Precision Medicine
				East Campus Office Building
				Hamilton Glaucoma and Joan and Irwin Jacobs Retina Center
				Jacobs Medical Center - Bed Tower
	1			Medical Center Central Plant
				Medical Center Modular 1
				Medical Center Modular 2
				Perlman Ambulatory Care Unit
				Radiation Oncology PET/CT Center
				Rebecca and John Moores UCSD Cancer Center
				Shiley Eye Center
				Shiley Eye Expansion
				Sulpizio Family Cardiovascular Center
				Thornton Hospital
	Medical Center Hillcrest	Medical Center Hillcrest	Medical Center Hillcrest	125 Dickinson Street
	1			135 Dickinson Street
				420 Diskinger Otreet
				136 Dickinson Street
				150 Dickinson Street

Location	Area	Neighborhood	Facility
			305 Arbor Drive
			306 Arbor Drive
			326 Dickinson Street
			330 East Lewis Street
			4185 Front Street
			4235 Front Street
			Arbor Drive Parking Structure
			Bachman Place Parking Structure
			Bannister Family House
			Bunker
			Camelot
			Clinical Teaching Facility
			Computer Tomography Modular Building
			Crest Chateau
			Crest Trailer
			Inpatient Tower
			Mail Services
			Medical Center Central Plant
			Medical Center Hillcrest Administrative Trailer
			Medical Library
			Medical Offices North
			Medical Offices South
			MRI Research Building
			Multipurpose Facility
			North Annex Replacement Facility
			Outpatient Psychiatry
			Performance Improvement
			Robert N. Berk Magnetic Resonance Institute
			Security Building
			South Wing
			Surgery Research Laboratory
			Theodore Gildred Facility
			Tower Link
			West Wing